Sealed Subminiature Snap Switch

Single Pole

DC Series



Features

- Enclosed switch complying with IP6K7
- Models available for operating temperature up to 120 ^oC
- · Various contact materials available
- RoHS compliant
- Silicon-free version available

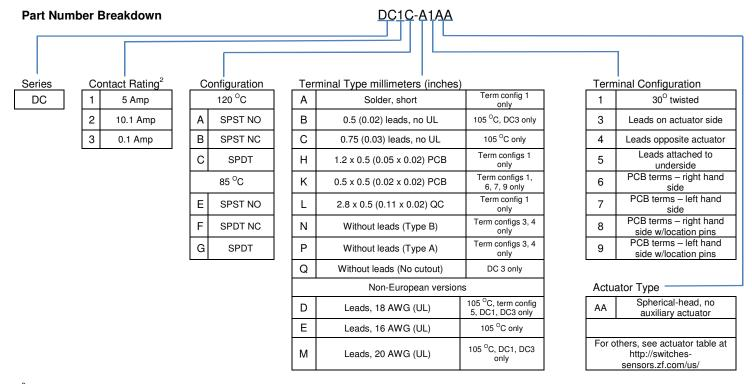
- Various aux actuators (can be retrofitted)
- Two mounting positions
- Mechanical life minimum 1,000,000 operations
- Rated for currents up to 10.1 A at 250 VAC

Standard Parts¹

DC1C-A1AA	DC2C-A1AA	DC3C-A1AA
DC1C-A1LB	DC2C-A1LB	DC3C-A1LB
DC1C-A1RB	DC2C-A1RB	DC3C-A1RB

¹The part number configuration matrix below provides details to the part numbers above.

For configurable part numbers that are not listed above, not listed in your region, or for custom part numbers, contact the factory or your distributor.



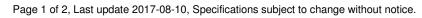
²UL current rating; see table below for complete details

Electrical Specifications – Contact Ratings

Liectrical Specifications – Contact natings				
Contact	EN61058	UL1054		
1	6 A, 250 VAC	5 A, 125/250 VAC; 1 A, 48 VDC		
2	10 (1.5) A, 250 VAC	10.1 A, 125/250 VAC; 1/4 HP, 125 VAC		
3	0.1 A, 250 VAC	0.1 A, 125/250 VAC; 0.1 A, 30 VDC; 0.3 A, 60 VDC		
4	3 A, 250 VAC	3 A, 125/250 VAC; 1 A, 48 VDC		

UL file number E314201







Mechanical Specifications

Contact Gap			< 3 mm (μ)
Operating Force			50-340 cN (model dependent, without actuator)
Total Travel (without actuator)			1.6 mm
Operating life			
	<u>Op</u>	eration Cycles	
<u>Contact</u>	EN61058	<u>UL1054</u>	Mechanical Life
1	10,000	6,000 (15,000 @ 48 VDC)	15,000,000
2	10,000	6,000	10,000,000
3	50,000	100,000 (6,000 @ 60 VDC)	15,000,000
4	50 000	6 000 (15 000 @ 48 VDC)	15 000 000

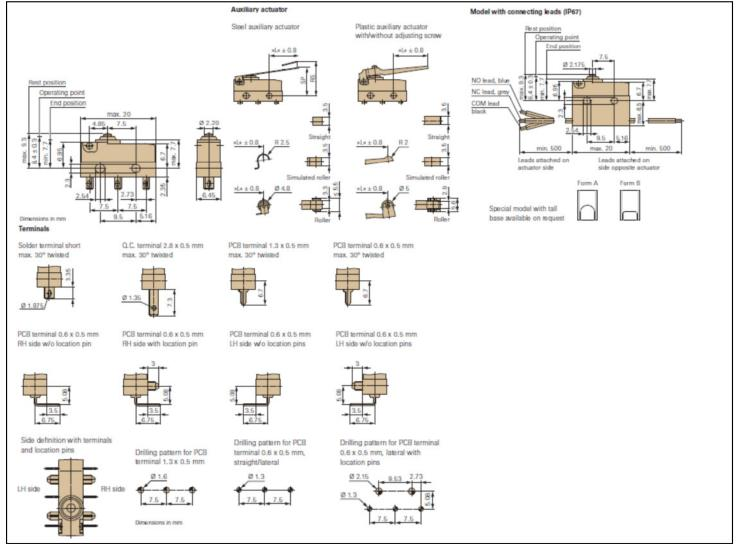
Material Specifications

material opecifications	
Base	PET (UL 94 V-0)
Cover	PBT (UL 94 V-0); PET (UL 94 V-0)
Actuator	PBT (UL 94 V-0) 120 °C, POM (UL 94 HB) 85 °C
Contacts	AgSnO ₂ , AgNi, AuAgPt (Crosspoint)
Terminals	CuZn (silver-plated)
Auxiliary Actuator	Stainless Steel or plastic
Switching parameters	Complete chart available at http://switches-sensors.zf.com/us/

Environmental Specifications

Ambient Temperature	$-40^{\circ}\mathrm{C}$ to 85 / 120 $^{\circ}\mathrm{C}$ (-40 $^{\circ}\mathrm{F}$ to 185 / 248 $^{\circ}\mathrm{F}$) without wire leads
	-40 $^{\circ}$ C to 85 / 105 $^{\circ}$ C (-40 $^{\circ}$ F to 185 / 221 $^{\circ}$ F) without wire leads
Ingress Protection	IP67

Dimensions mm and Terminal Options



www.switches-sensors.zf.com

Page 2 of 2, Last update 2017-08-10, Specifications subject to change without notice.

