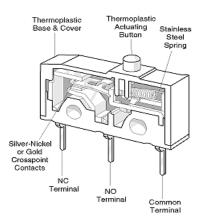
Subminiature Snap Action Switch

DB Series



Features

- Precision switch with high repeat accuracy
- Models available for operating temperatures up to 120°C
- Rated for currents up to 10A @ 250VAC
- Range of snap-on auxiliary actuators, two mounting positions



- Wide variety of terminal options available
- International approvals standard
- Mechanical life up to 15 x 10⁶
- **RoHS Compliant**

Switch Series	According t	to EN61058-1	According t	Mechanical Life		
	Nominal Load	Operation cycles	Nominal Load	Operation cycles		
DB1	6A, 250V~	10,000	5A 125/250 VAC	6,000	15 x 10 ⁶	
	0.1A 80 VDC	10,000	1A 48 VDC	15,000	13 x 10	
DB2	10(1.5)A, 250 V~	10,000	10.1A 125/250 VAC	6.000	10 x 10 ⁶	
	0.1A 80 VDC	10,000	1/4 HP 125 VAC	6,000		
DB3	0.1A 250 V~	50,000	0.1A 125/250 VAC	100,000	15 x 10 ⁶	
	0.1A 80 VDC	50,000	0.1A 125/250 VAO	100,000	13 × 10	
DB5*	1A 250 V~		1A 125/250 VAC	6000	15 x 10 ⁶	
		50,000	1A 48VDC	15,000		
DB6*	6A 250 VAC~	50,000	5A 125/250 VAC	6,000	15 x 10 ⁶	
DB7*			10.1A 125/250 VAC	6,000	10 x 10 ⁶	
יו פט	10(1.5)A 250 V~	50,000	1/4 HP 125 VAC	0,000	10 X 10	

*Only 85°C Rated

Technical Specifications		Material Specifications			
Temperature Rating:	-40°C to 85°C or -40°C to 120°C	Base:	PET (UL 94 V-0)		
remperature Rating.	-40 0 10 03 0 01 -40 0 10 120 0	Cover:	PBT (UL 94 V-0)		
Degree of Protection:	IP50	Actuator button:	PBT (UL 94 V-0) 120°C POM (UL 94 HB) 85°C		
Contact Gap	< 3mm (µ)	Contacts:	AuAgPt (Crosspoint), AgNi,		
Proof Tracking Index	PTI 175	Terminals:	CuZn (silver plated)		
UL File Number:	E314201	Auxiliary actuator:	Stainless steel or plastic		

Specifications subject to change





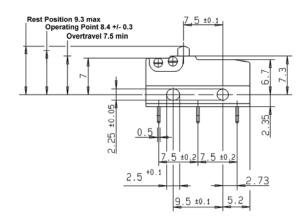


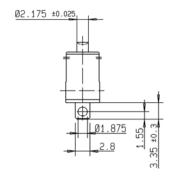


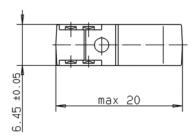
Subminiature Snap Action Switch

DB Series

Dimensions - millimeter







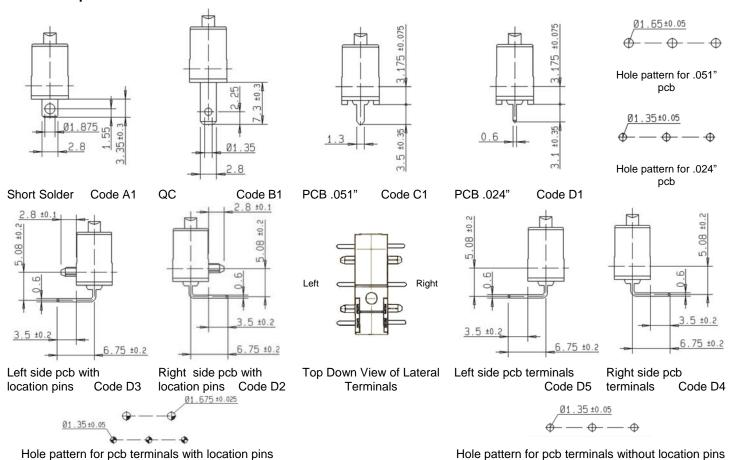
Commonly Stocked Distributor Items / Preferred Part Numbers

				Maximum			Minimum	Max. Movement	Actuation
				Operating Force	Maximum Pretravel	Operating Point	Overtravel	Differential	Length
Item Number	em Number EN Rating UL Rating		Terminals	(cN)	inches (mm)	inches (mm)	inches (mm)	inches (mm)	inches (mm)
Tron Italiasoi	arricaling	ou reading	Torrinia	(4.1.)	y	.319 / .343	memor (mm)	manes (mm)	menter (mmy
DB1CA1AA	6A 250VAC	5A 125/250 VAC	Short Solder	150	.039 (1.0)	(8.1 / 8.7)	.024 (0.6)	.004 (0.1)	
						.370 / .472			
DB1CA1LB	6A 250VAC	5A 125/250 VAC	Short Solder	60	.157 (4.0)	(9.4 / 12.0)	.079 (2.0)	.02 (0.5)	0.189 (4.8)
						.571 / .673			
DB1CA1RB	6A 250VAC	5A 125/250 VAC	Short Solder	65	.157 (4.0)	(14.5 / 17.1)	.079 (2.0)	.02 (0.5)	0.098 (2.5)
DB1CB1AA	6A 250VAC	5A 125/250 VAC	20,405,500	150	.039 (1.0)	.319 / .343 (8.1 / 8.7)	.024 (0.6)	.004 (0.1)	
DBICBIAA	6A 250VAC	5A 125/250 VAC	2.8 x 0.5mm QC	150	.039 (1.0)	.370 / .472	.024 (0.6)	.004 (0.1)	
DB1CB1LB	6A 250VAC	5A 125/250 VAC	2.8 x 0.5mm QC	60	.157 (4.0)	(9.4 / 12.0)	.079 (2.0)	.02 (0.5)	0.189 (4.8)
DBIODIED	GF (LOOV / 10	01120200 0710	.110" x .020"		.107 (4.0)	.579 / .697	.070 (2.0)	.02 (0.0)	0.100 (4.0)
DB1CB1RC	6A 250VAC	5A 125/250 VAC	2.8 x 0.5mm QC	55	0.177 (4.5)	(14.7 / 17.7)	.079 (2.0)	.024 (0.6)	0.185 (4.7)
			.051" x .020"			.319 / .343			
DB1CC1AA	6A 250VAC	5A 125/250 VAC	1.3 x 0.5mm PCB	150	.039 (1.0)	(8.1 / 8.7)	.024 (0.6)	.004 (0.1)	
	10(1.5)A 250 VAC					.319 / .343			
DB2CA1AA	10(1.0)/1200 1/10	10.1A 125/250 VAC 1/4HP 125VAC	Short Solder	250	.039 (1.0)	(8.1 / 8.7)	.024 (0.6)	.004 (0.1)	-
DD0C441D	10(1.5)A 250 VAC	40.44.405/0503/40.4/4/10.4053/40	Chart Caldan	400	470 (4.5)	.358 / .484	050 (4.5)	000 (0.7)	0.400 (4.0)
DB2CA1LB		10.1A 125/250 VAC 1/4HP 125VAC	Short Solder	100	.178 (4.5)	9.1 / 12.3 .567 / .710	.059 (1.5)	.028 (0.7)	0.189 (4.8)
DB2CA1RC	10(1.5)A 250 VAC	10.1A 125/250 VAC 1/4HP 125VAC	Short Solder	95	0.197 (5.0)	14.4 / 18.0	.059 (1.5)	.039 (1.0)	0.185 (4.7)
DDZOFIINO	TOTAL CONTROL	10.17 120200 170 17411 120170	.110" x .020"	- 55	0.107 (0.0)	.319 / .343	.000 (1.0)	.000 (1.0)	0.100 (4.7)
DB2CB1AA	10(1.5)A 250 VAC	10.1A 125/250 VAC 1/4HP 125VAC	2.8 x 0.5mm QC	250	.039 (1.0)	(8.1 / 8.7)	.024 (0.6)	.004 (0.1)	
	10(1.5)A 250 VAC		.110" x .020"			.567 / .710	, , ,	, ,	
DB2CB1RC	10(1.5)A 250 VAC	10.1A 125/250 VAC 1/4HP 125VAC	2.8 x 0.5mm QC	95	0.197 (5.0)	14.4 / 18.0	.059 (1.5)	.039 (1.0)	0.185 (4.7)
	10(1.5)A 250 VAC		.051" x .020"			.319 / .343			
DB2CC1AA	10(1.0)/1 200 1/10	10.1A 125/250 VAC 1/4HP 125VAC	1.3 x 0.5mm PCB	250	.039 (1.0)	(8.1 / 8.7)	.024 (0.6)	.004 (0.1)	
DD004444	0.44.050(4.0	0.44.405,0050.146	01 10 11	450	000 (4.0)	.319 / .343	004/00	004 (0.4)	
DB3CA1AA	0.1A 250VAC	0.1A 125/250 VAC	Short Solder	150	.039 (1.0)	(8.1 / 8.7)	.024 (0.6)	.004 (0.1)	-
DB3CA1LB	0.1A 250VAC	0.1A 125/250 VAC	Short Solder	60	.157 (4.0)	(9.4 / 12.0)	.079 (2.0)	.02 (0.5)	0.189 (4.8)
DESCRIEB	V.1A 230VAC	V.IA 120/200 VAC	.110" x .020"	30	.157 (4.0)	.319 / .343	.070 (2.0)	.02 (0.0)	0.100 (4.0)
DB3CB1AA	0.1A 250VAC	0.1A 125/250 VAC	2.8 x 0.5mm QC	150	.039 (1.0)	(8.1 / 8.7)	.024 (0.6)	.004 (0.1)	
			.110" x .020"	1	(114)	.370 / .472	(0.0)	(5.1)	
DB3CB1LB	0.1A 250VAC	0.1A 125/250 VAC	2.8 x 0.5mm QC	60	.157 (4.0)	(9.4 / 12.0)	.079 (2.0)	.02 (0.5)	0.189 (4.8)
V-1710-0-100 V/100-1	appropriate to the property of the second		.051" x .020"		1000000 AN	.319 / .343		2007000 0000 0000	
DB3CC1AA	0.1A 250VAC	0.1A 125/250 VAC	1.3 x 0.5mm PCB	150	.039 (1.0)	(8.1 / 8.7)	.024 (0.6)	.004 (0.1)	

 $^{^{\}star\star}$ Additional part numbers available. Contact factory for minimums and availability

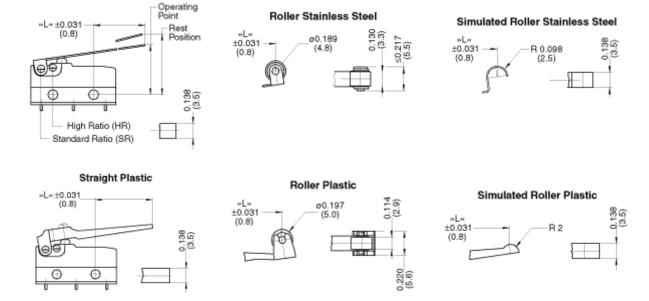


Terminal Options




Auxiliary Actuators

Straight Stainless Steel



Ordering Information



Code	EN 61058 Rating	UL1054 Rating
-1	6A 250VAC, 0.1A 80VDC	5A 125/250VAC, 1A 48VDC
2	10(1.5)A 250VAC, 0.1A 80VDC	10.1A 125/250VAC, 1/4HP 125VAC
3	0.1A 250VAC, 0.1A 80VDC	0.1A 125/250VAC
5*	1A 250VAC	1A 125/250VAC, 1A 48VDC
6*	6A 250VAC	5A 125/250VAC
7*	10(1.5)A 250VAC	10.1A 125/250VAC, 1/4HP 125VAC
	* Only 85C rated	•

B1 	
Code	Terminal Type
A1	Short Solder
B1	0.110 x 0.020 (2.8 x 0.5) QC Straight
C1	0.051 x 0.020 (1.3 x 0.5) PCB Straight
D1	0.024 x 0.020 (0.6 x 0.5) PCB Straight
D2	0.024 x 0.020 (0.6 x 0.5) PCB RH Side with location pins
D3	0.024 x 0.020 (0.6 x 0.5) PCB LH Side with location pins
D4	0.024 x 0.020 (0.6 x 0.5) PCB RH Side
D5	0.024 x 0.020 (0.6 x 0.5) PCB LH Side

AA I				
Code	Actuator Type			
AA	Spherical Head button			
LB	Short straight lever SR			
	0.189 (4.8)			
RB	Short roller lever SR			
	0.098 (2.5)			
RC	Roller lever SR 0.185			
NO	(4.7)			

^{*} For additional actuator options contact factory

Auxilliary Actuator Options

Actuator			Actuator	Actuation	Actuator			Actuator	Actuation
Code	Shape	Material	Part Number	Length (mm)	Code	Shape	Material	Part Number	Length (mm)
LB / -MB	Straight	Stainless	06141232	4.8 / 7.0	-RB / -TB	Roller	Stainless	07140260	2.5 /4.7
LC / -MC	Straight	Stainless	06141233	7.0 / 9.4	-RC/-TC	Roller	Stainless	07140261	4.7 / 7.1
-LD / MD	Straight	Stainless	06141234	42 / 43.5	-RD/-TD	Roller	Stainless	07140262	39.7 / 41.2
-SB / -UB	Simulated Roller	Stainless	06141237	2.5 / 4.7	-WB/GB	Straight	Plastic	06141247	7.0 / 9.4
-SC / -UC	Simulated Roller	Stainless	06141238	4.7 / 7.1	-WC/-GC	Straight	Plastic	06141253	14.0 / 16.2
-SD / -UD	Simulated Roller	Stainless	06141239	39.7 / 41.2	-ZB / -QB	Roller	Plastic	07140299	5.2/7.3
					-VB / -HB	Simulated Roller	Plastic	06141249	5.6 / 7.9

Contact

Call, fax or visit our Website for more information.

ZF Electronics Corporation 11200 88th Avenue Pleasant Prairie, WI 53158

Phone: 262.942.6500 Web: www.cherrycorp.com Email: cep_sales@zf.com Fax: 262.942.6566 The manufacturer accepts no liability for errors or non-availability, and reserves the right to change specifications without prior notice.

Technical data relates to product specifications only. Features may differ from those described. Only drawings combined with product specifications shall be deemed binding.

© 2007 ZF Electronics Corporation

Last Updated: 071112



^{**} Do not use plastic levers with 120C rated switches