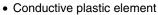
Vishay Sfernice



9 mm Multi-Ganged Potentiometer



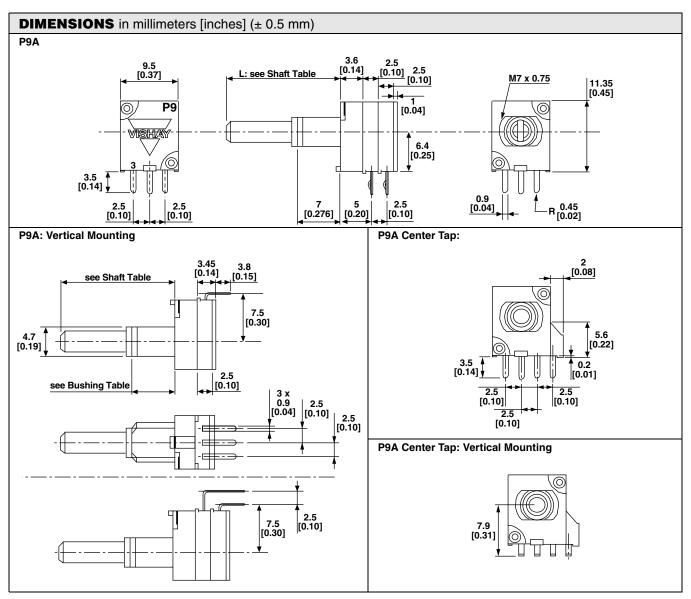
FEATURES







- Multiple assemblies (up to seven modules)
- Shaft and panel sealed option
- Center mechanical detent fully integrated in option
- · Center tap option
- · Custom designs available on request





P9 - GENERAL SPECIFICATIONS

ELECTRICAL						
Resistive Element		Conductive Plastic				
Electrical Travel		270° ± 10°				
Besistanes Bangs	linear law	1 k Ω up to 1 M Ω				
Resistance Range	non linear law	2.2 k Ω up to 500 k Ω				
	linear law	0.1 W				
Payer Pating at 70 °C	non linear law	0.05 W				
Power Rating at 70 °C	multiple assemblies linear law	0.05 W per module				
	multiple assemblies non linear law	0.025 W per module				
Temperature Coefficient (Typical)		± 500 ppm				
Limiting Element Voltage		10 V _{DC} 50 V _{AC}				
End Resistance (Typical)		3 Ω				
Contact Resistance Variation	linear law (typical)	2 % of nominal resistance				
Independent Linearity	linear law (typical)	± 5 %				
Insulation Resistance		100 MΩ at 250 V _{DC}				
Dielectric Strength		300 V _{AC} during 1 min				
Attenuation (Typical)		90 dB max./0.05 dB min.				

MECHANICAL	
Mechanical Rotational Life	25 000 cycles min.
Mechanical Travel	300° ± 5
Operating Torque	0.2 Ncm up to 2.5 Ncm (0.3 to 3.5 oz.inch)
End Stop Torque	50 Ncm max. (4.4 lbinch max.)
Shaft Push/Pull Force	7 DaNcm max. (15.7 lbf max.)
Weight (One Module)	6.25 g (without nut and washer) (0.22 oz.)

ENVIRONMENTAL	
Temperature Range	- 55 °C up to 100 °C
Climatic Category	55/100/21

MARKING

- Type of element
- Code for tolerance
- Code for ohmic value
- Taper
- Code for date code

PACKAGING

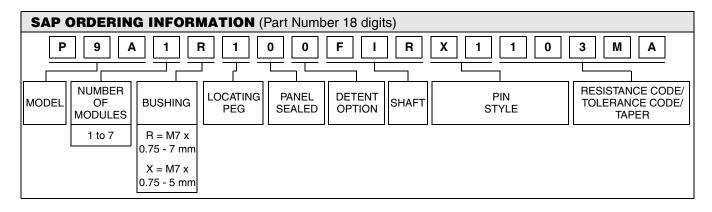
- B2 = Box of 25 pieces
- B4 = Box of 100 pieces

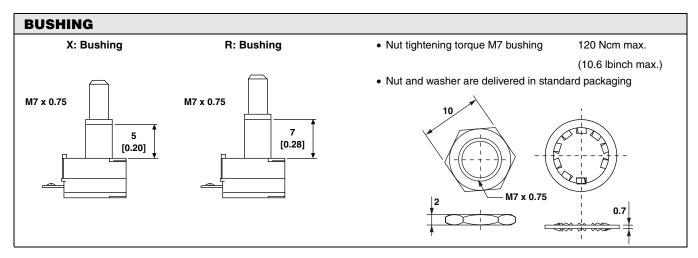
Vishay Sfernice

9 mm Multi-Ganged Potentiometer

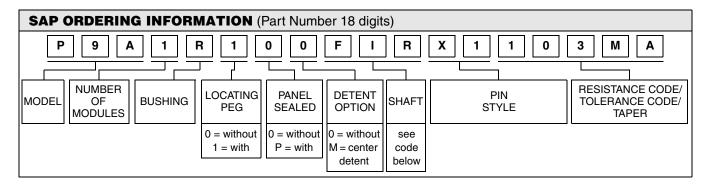


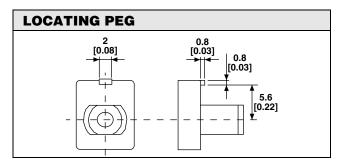
PERFORMANCES											
TECTO	COMPITIONS	TYPICAL VALUE AND DRIFTS									
TESTS	CONDITIONS	∆R _T /R _T (%)	$\Delta R_{1-2}/R_{1-2}$ (%)	OTHER							
Load Life	1000 h under nominal power at 70 °C (90 ON/30 OFF)										
Temperature Cycle	- 55 °C to + 100 °C 5 cycles	± 0.5 %	-	-							
Moisture	21 days at 40 ± 2 °C and 90 - 95 % relative humidity	± 5 %	-	Insulation resistance > 10 MΩ							
Rotational Life	25 000 cycles at rated power 90 % of electrical travel 16 cycles per minute Temperature: 20 °C	±6%	± 12 %	Contact resistance variation							
Shock	50 g, 11 ms 3 shocks - 3 directions	± 0.2 %	± 0.5 %	-							
Vibration	10 - 55 Hz 0.75 mm or 10 g 6 h	± 0.2 %	-	± 0.5 %							







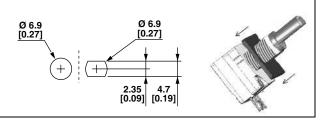




DETENT OPTION · Stable position and in Mid mechanical travel · Rotational life: 10 000 actuations **Full CW Full CCW**

PANEL SEALED

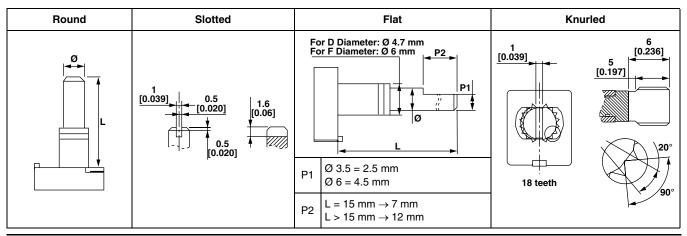
- Only for R bushing without locating peg.
- Front mounting surface for R bushing with panel sealed option is: $6.2 \text{ mm} \pm 0.5$
- The ring is delivered with nut and washer.
- The seal should be placed between panel and body. Sealing is obtained by tightening the seal against the panel when mounting the potentiometer.
 - Tightening torque 50 Ncm up to 100 Ncm
- Advised Panel Hole dimensions



SHAFT	SHAFT DIAMETER - FMS - STYLE												
L (mm)	15				20			25			30		
Style	Round	Slotted	Flat	Knurled	Round	Slotted	Flat	Round	Slotted	Flat	Round	Slotted	Flat
Ø 3.5	DFR	DFS	DFF	-	DIR	DIS	DIF	DLR	DLS	DLF	DMR	DMS	DMF
Ø6	FFR	FFS	FFF	FGK ⁽¹⁾	FIR	FIS	FIF	FLR	FLS	FLF	FMR	FMS	FMF

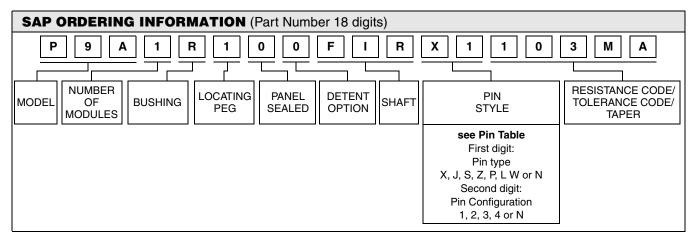
Note

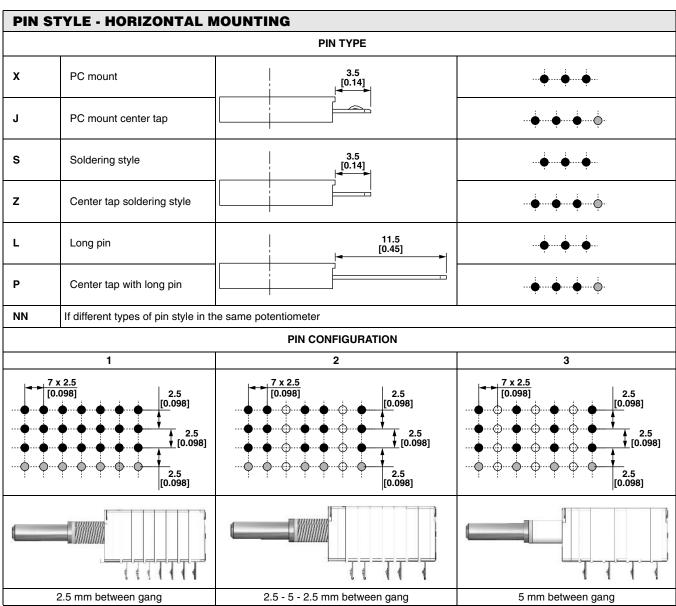
(1) For X bushing (16 mm)

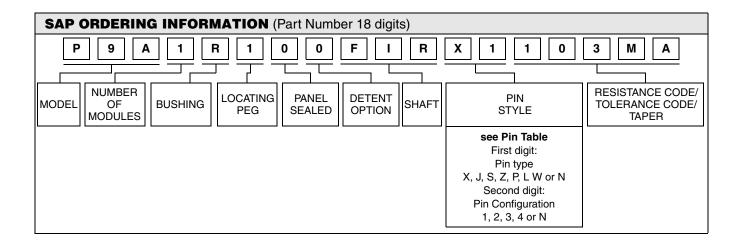


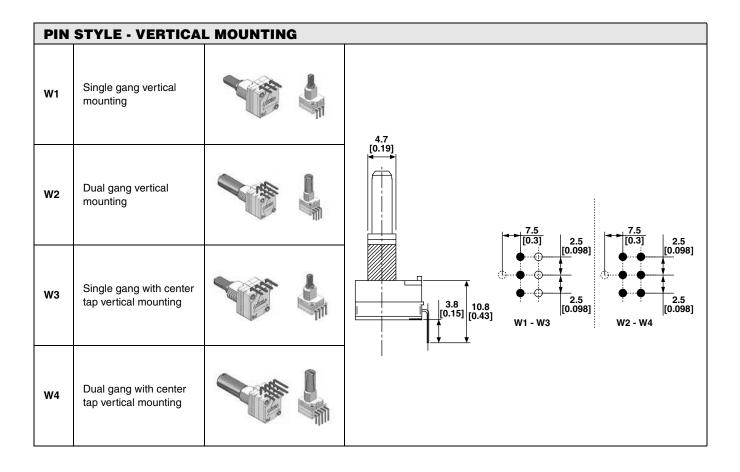
Document Number: 51047 Revision: 26-Nov-07







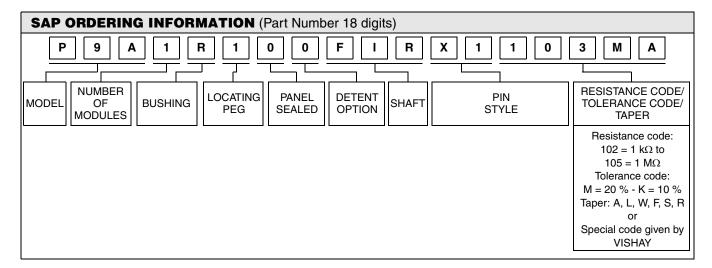




Vishay Sfernice

9 mm Multi-Ganged Potentiometer



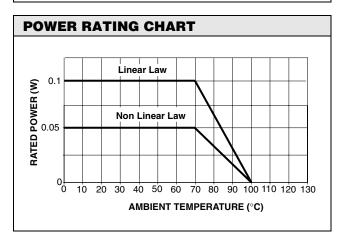


RESISTANCE CODE

See Conversion Table for ohmic value

TOLERANCE

Standard: $M = \pm 20 \%$ On request: $K = \pm 10 \%$



SPECIAL CODES GIVEN BY VISHAY

OPTIONS AVAILABLE

- Custom shaft
- Design on request
- Specific linearity
- Specific interlinearity
- Specific variation law

PART	PART NUMBER DESCRIPTION (for information only)													
P9A	1	R	1	0	0	FI	R	X1	10K	20 %	Α			е3
MODEL	MODULES	BUSHING	LOCATING PEG	SEALING OPTIONS	DETENT OPTIONS	SHAFT	SHAFT	LEADS	VALUE	TOL.	TAPER	SPECIAL	SPECIAL	LEAD (Pb)- FREE



Vishay

Disclaimer

All product specifications and data are subject to change without notice.

Vishay Intertechnology, Inc., its affiliates, agents, and employees, and all persons acting on its or their behalf (collectively, "Vishay"), disclaim any and all liability for any errors, inaccuracies or incompleteness contained herein or in any other disclosure relating to any product.

Vishay disclaims any and all liability arising out of the use or application of any product described herein or of any information provided herein to the maximum extent permitted by law. The product specifications do not expand or otherwise modify Vishay's terms and conditions of purchase, including but not limited to the warranty expressed therein, which apply to these products.

No license, express or implied, by estoppel or otherwise, to any intellectual property rights is granted by this document or by any conduct of Vishay.

The products shown herein are not designed for use in medical, life-saving, or life-sustaining applications unless otherwise expressly indicated. Customers using or selling Vishay products not expressly indicated for use in such applications do so entirely at their own risk and agree to fully indemnify Vishay for any damages arising or resulting from such use or sale. Please contact authorized Vishay personnel to obtain written terms and conditions regarding products designed for such applications.

Product names and markings noted herein may be trademarks of their respective owners.

Revision: 18-Jul-08

Document Number: 91000 www.vishay.com