

SAW Components

SAW Rx 2in1 input diplex filter GSM900 / GSM1800

Series/type: Ordering code:

B9522 B39182B9522P810

Date: Version: December, 12, 2013 2.1

© EPCOS AG 2013. Reproduction, publication and dissemination of this data sheet, enclosures hereto and the information contained therein without EPCOS' prior express consent is prohibited.

942.5 / 1842.5 MHz

B9522

SAW Components

SAW Rx 2in1 input diplex filter

Datasheet

Application

 Low-loss 2in1 RF filter for mobile telephone GSM 900 and GSM 1800 systems, receive path (Rx)

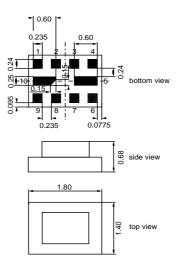
SMD

- Usable passband:
 Filter 1 (GSM 900): 35 MHz
 Filter 2 (GSM 1800): 75 MHz
- Unbalanced to unbalanced operation for both filters
- Low amplitude ripple
- Suitable for GPRS class 1 to 12



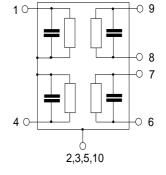
Features

- Package size 1.8 x1.4 x 0.68 mm³
- RoHS compatible
- Approx. weight 0.006g
- Package for Surface Mount Technology (SMT)
- Ni, gold-plated terminals
- Electrostatic Sensitive Device (ESD)
- Moisture Sensitivity Level 3



Pin configuration

- 1 Input [Diplex]
- 6 Output [Filter 2]
- 9 Output [Filter 1]
- 2,3,5,10 Case ground
- 4,7,8 To be ground



Please read *cautions and warnings and important notes* at the end of this document.

December, 12, 2013

SAW Components					B9522
SAW Rx 2in1 input diplex filter				942.5 /	1842.5 MHz
Datasheet	=M				
Characteristics of Filter 1 (GSM900)					
Temperature range for specification:T = -20 °C to +85 °CTerminating source impedance: $Z_S = 50 \Omega \parallel 4.7 nH$ Terminating load impedance: $Z_L = 50 \Omega$					
		min.	typ. @ 25 °C	max.	
Center frequency	f _C	—	942.5		MHz
Maximum insertion attenuation 925.0 960.0 MHz	α_{max}	_	2.3	3.0	dB
Amplitude ripple (p-p) 925.0 960.0 MHz	Δα	_	1.0	1.8	dB
Input VSWR 925.0 960.0 MHz			2.0	2.4	
Output VSWR 925.0 960.0 MHz		_	2.0	2.4	
Attenuation 10.0 480.0 MHz 480.0 850.0 MHz 850.0 905.0 MHz 905.0 914.0 MHz 980.0 1850.0 MHz 1850.0 1920.0 MHz		45 30 23 10 21 22 18	61 32 25 19 27 24 20		dB dB dB dB dB dB dB
3700.0 6000.0 MHz		15	19		dB

Please read *cautions and warnings and important notes* at the end of this document.

☆TDK

SAW Components	B9522
SAW Rx 2in1 input diplex filter	942.5 / 1842.5 MHz
Datasheet	

Maximum ratings of Filter 1

Operable temperature range	Т	-40/+85	°C	
Storage temperature range	T _{stg}	-40/+85	°C	
DC voltage	V_{DC}	5	V	
ESD voltage	V _{ESD}	50 ¹⁾	V	machine model, 1 pulse
Input power at GSM 850, GSM 900	P _{IN}	15	dBm	effective power in the on-state,
GSM 1800, GSM 1900	P _{IN}	3	dBm	duty cycle 4:8, 10 000 hours
Tx bands				

¹⁾ acc. to JESD22-A115A (machine model), 1 negative & 1 positive pulse.

SAW Components

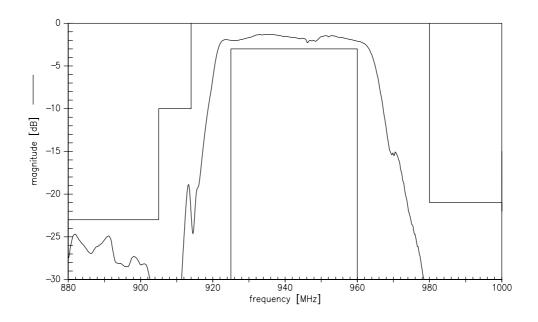
SAW Rx 2in1 input diplex filter

B9522 942.5 / 1842.5 MHz

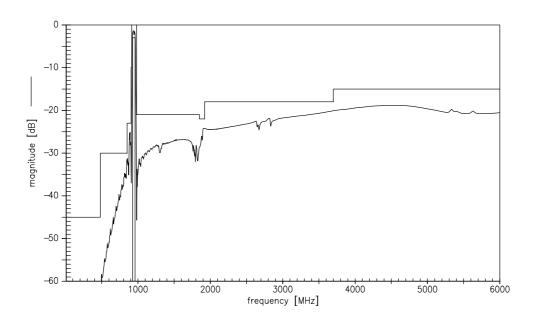
Datasheet

SMD

Transfer function of Filter 1 (GSM900)



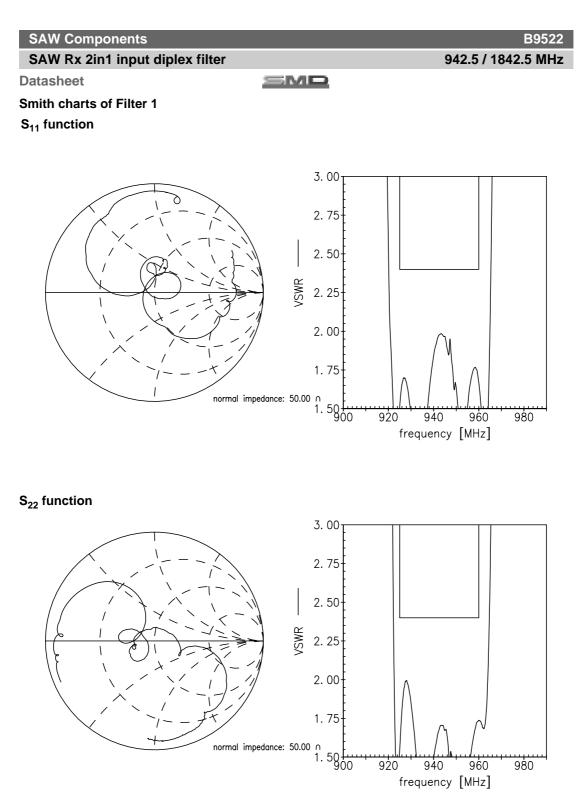
Transfer function of Filter 1 (GSM900) - Wideband



5

Please read *cautions and warnings and important notes* at the end of this document.

☆TDK



Please read *cautions and warnings and important notes* at the end of this document.

December, 12, 2013

⇔TDK

2

SAW Components	_	_	_	0.40 5	B952
SAW Rx 2in1 input diplex filter				942.5	/ 1842.5 MH
Datasheet	SM				
Characteristics of Filter 2 (GSM1800)	-				
Temperature range for specification:	•	= -20 °C t			
Terminating source impedance:	Z _S =		4./nH		
Terminating load impedance:	Z _L =	= 50Ω			
		min.	typ. @ 25 °C	max.	
Center frequency	f _C	-	1842.5	_	MHz
Maximum insertion attenuation	α_{max}				
	™max 1Hz	_	2.6	4.0	dB
Amplitude ripple (p-p) 1805.0 1880.0 M	Δα 1Hz		1.1	2.6	dB
1605.0 1860.0 10	INZ		1.1	2.0	UD
Input VSWR					
1805.0 1880.0 N	1Hz	-	2.1	2.6	
Output VSWR					
-	1Hz	_	2.1	2.6	
•					
Attenuation 10.0 940.0 M	α 1Hz	30	44	_	dB
	1Hz	28	33	_	dB
	1Hz	12	16		dB
	1Hz	18	23		dB
1980.0 2030.0 N	1Hz	26	28		dB
2030.0 2400.0 N	1Hz	32	34	_	dB
2400.0 2500.0 N	1Hz	32	36	—	dB
	1Hz	32	36		dB
	1Hz	26	29	—	dB
5000.0 6000.0 N	1Hz	24	27		dB

⇔TDK

SAW Components				B9522
SAW Rx 2in1 input diplex	k filter			942.5 / 1842.5 MHz
Datasheet		SM		
Maximum ratings of Filter 2				
Operable temperature range	Т	-40/+85	°C	
Storage temperature range	T _{stg}	-40/+85	°C	
DC voltage	V_{DC}	5	V	
ESD voltage	V_{ESD}	50 ¹⁾	v	machine model, 1 pulse
Input power at GSM 850, GSM 900 GSM 1800, GSM 1900	P _{IN} P _{IN}	15 3	dBm dBm	effective power in the on-state, duty cycle 4:8, 10 000 hours
Tx bands				

¹⁾ acc. to JESD22-A115A (machine model), 1 negative & 1 positive pulse.

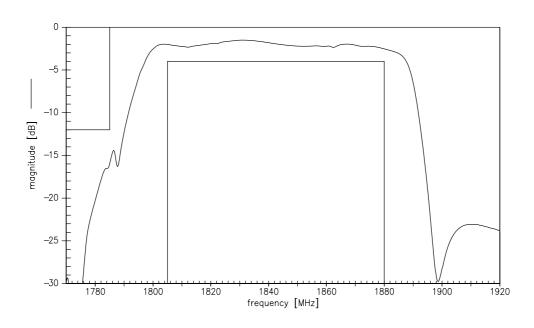
⇔TDK

SAW ComponentsB9522SAW Rx 2in1 input diplex filter942.5 / 1842.5 MHz

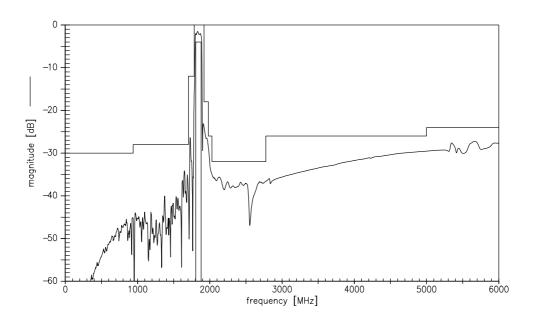
Datasheet

SMD

Transfer function of Filter 2 (GSM1800)



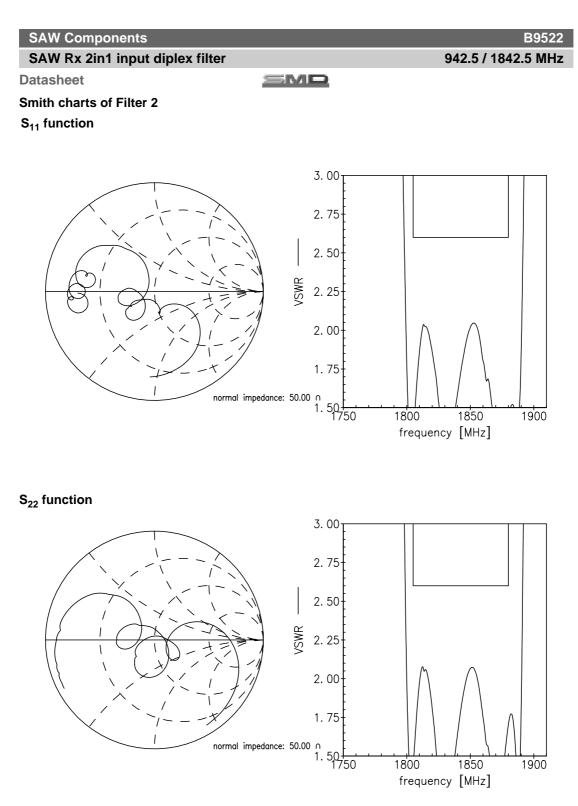
Transfer function of Filter 2 (GSM1800) - Wideband



9

Please read *cautions and warnings and important notes* at the end of this document.

☆TDK



Please read *cautions and warnings and important notes* at the end of this document.

SAW Components

B9522

SAW Rx 2in1 input diplex filter

942.5 / 1842.5 MHz

Datasheet

References

Turne	B9522
Туре	D9022
Ordering code	B39182B9522P810
Marking and package	C61157-A7-A152
Packaging	F61074-V8226-Z000
Date codes	L_1126
S-parameters	B9522_LB_NB.s2p , B9522_LB_WB.s2p B9522_UB_NB.s2p , B9522_UB_WB.s2p see file header for port/pin assignment table
Soldering profile	S_6001
RoHS compatible	RoHS-compatible means that products are compatible with the requirements according to Art. 4 (substance restrictions) of Di- rective 2011/65/EU of the European Parliament and of the- Council of June 8th, 2011,on the restriction of the use of certain hazardous substances in electrical and electronic equipment ("Directive") with due regard to the application of exemptions as per Annex III of the Directive in certain cases.
Moldability	Before using in overmolding environment, please contact your EPCOS sales office.
Matching coils	See Inductor pdf-catalog <u>http://www.tdk.co.jp/tefe02/coil.htm#aname1</u> and Data Library for circuit simulation <u>http://www.tdk.co.jp/etvcl/index.htm</u> for a large variety of matching coils.

SMD

For further information please contact your local EPCOS sales office or visit our webpage at <u>www.epcos.com</u>.

Published by EPCOS AG

Systems, Acoustics, Waves Business Group P.O. Box 80 17 09, 81617 Munich, GERMANY

© EPCOS AG 2013. This brochure replaces the previous edition.

For questions on technology, prices and delivery please contact the Sales Offices of EPCOS AG or the international Representatives.

Due to technical requirements components may contain dangerous substances. For information on the type in question please also contact one of our Sales Offices.

Please read *cautions and warnings and important notes* at the end of this document.





The following applies to all products named in this publication:

- 1. Some parts of this publication contain statements about the suitability of our products for certain areas of application. These statements are based on our knowledge of typical requirements that are often placed on our products in the areas of application concerned. We nevertheless expressly point out that such statements cannot be regarded as binding statements about the suitability of our products for a particular customer application. As a rule, EPCOS is either unfamiliar with individual customer applications or less familiar with them than the customers themselves. For these reasons, it is always ultimately incumbent on the customer to check and decide whether an EPCOS product with the properties described in the product specification is suitable for use in a particular customer application.
- 2. We also point out that in individual cases, a malfunction of electronic components or failure before the end of their usual service life cannot be completely ruled out in the current state of the art, even if they are operated as specified. In customer applications requiring a very high level of operational safety and especially in customer applications in which the malfunction or failure of an electronic component could endanger human life or health (e.g. in accident prevention or life-saving systems), it must therefore be ensured by means of suitable design of the customer application or other action taken by the customer (e.g. installation of protective circuitry or redundancy) that no injury or damage is sustained by third parties in the event of malfunction or failure of an electronic component.
- 3. The warnings, cautions and product-specific notes must be observed.
- 4. In order to satisfy certain technical requirements, some of the products described in this publication may contain substances subject to restrictions in certain jurisdictions (e.g. because they are classed as hazardous). Useful information on this will be found in our Material Data Sheets on the Internet (www.epcos.com/material). Should you have any more detailed questions, please contact our sales offices.
- 5. We constantly strive to improve our products. Consequently, the products described in this publication may change from time to time. The same is true of the corresponding product specifications. Please check therefore to what extent product descriptions and specifications contained in this publication are still applicable before or when you place an order. We also reserve the right to discontinue production and delivery of products. Consequently, we cannot guarantee that all products named in this publication will always be available. The aforementioned does not apply in the case of individual agreements deviating from the foregoing for customer-specific products.
- 6. Unless otherwise agreed in individual contracts, all orders are subject to the current version of the "General Terms of Delivery for Products and Services in the Electrical Industry" published by the German Electrical and Electronics Industry Association (ZVEI).
- 7. The trade names EPCOS, BAOKE, Alu-X, CeraDiode, CeraLink, CeraPlas, CSMP, CSSP, CTVS, DeltaCap, DigiSiMic, DSSP, FilterCap, FormFit, MiniBlue, MiniCell, MKD, MKK, MLSC, MotorCap, PCC, PhaseCap, PhaseCube, PhaseMod, PhiCap, SIFERRIT, SIFI, SIKOREL, SilverCap, SIMDAD, SiMic, SIMID, SineFormer, SIOV, SIP5D, SIP5K, ThermoFuse, WindCap are trademarks registered or pending in Europe and in other countries. Further information will be found on the Internet at www.epcos.com/trademarks.

