

Specification

Part No. : TLS.20.105111

Description: Shockwave 450-470MHz

Permanent Mount External Antenna 1M CFD-200 SMA(M) connector

Features : CDMA 450-470MHz with at least 45% efficiency

Mechanically robust for indoor/outdoor applications Height: 79.45mm(3.13"); Diameter: 42mm(1.65")

IP67 and IP69K Waterproof

1 meter of low loss CFD-200 cable

SMA(M) connector **RoHS compliant**





1. Introduction

The Shockwave TLS.20.105111 is a mechanically robust, waterproof, external antenna operating at 450-470MHz with 1 meter of low loss CFD-200 and SMA(M) connector. It has been designed to be used on a Ground Plane. Common applications are, for instance :

- Public safety
- Smart meters
- Mesh networks
- Transportation

The antenna has greater than 45% efficiency and -0.71 dBi peak gain at CDMA 450-470MHz on a 30x30 cm ground plane. Stable radiation patterns over low angles provides consistent gain in the horizontal plane, meaning that it is especially suitable for mesh networks or hot spots.

A unique indent tab on the base of the antenna allows a wrench to be used to solidly lock the antenna on top of its mounting location while tightening up the nut beneath the metal panel. Waterproof O-rings around the bottom base prevent water from leaking under the antenna.

The TLS.20 antenna is IP67 waterproof and IP69K resistant against high pressure water jets in commercial cleaning environments, which makes the antenna ideal for 450-470MHz applications in harsh outdoor environments.



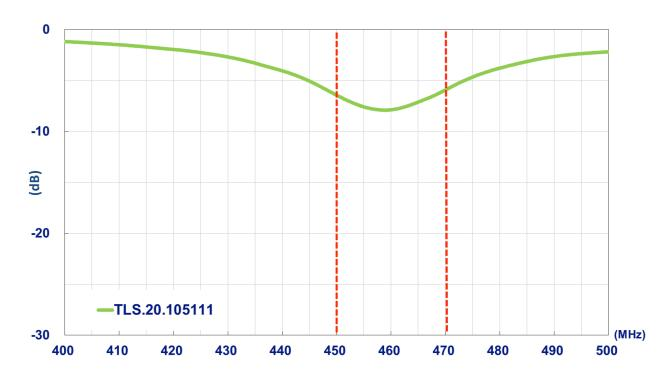
2. Specification

ELECTRICAL			
Operation Band	CDMA450		
Operation Frequency(MHz)	450	460	470
	On 30 x 30 cm ground plane		
Efficiency (%)	45.50	54.28	53.34
Peak Gain (dBi)	-1.33	-0.71	-0.79
Average Gain (dBi)	-3.23	-2.65	-2.72
Return Loss (dB)	< -5		
Impedance	50 Ω		
Polarization	Vertical		
Radiation Property	Omni-Directional		
Max Input Power	100 W		
MECHANICAL			
	Height: 79.45mm(3.13"); Diameter:		
	42mm(1.65")		
Dimension (mm)		42mm(1.65")	
Dimension (mm) Cable		42mm(1.65") 1 meter CFD-200	
Cable	Housi	1 meter CFD-200	
Cable		1 meter CFD-200 SMA(M)	ABS,
Cable Connector		1 meter CFD-200 SMA(M) ng: UV Resistant	ABS,
Cable Connector Material		1 meter CFD-200 SMA(M) ng : UV Resistant Nickel Plated Zin	ABS,
Cable Connector Material Weight (g)		1 meter CFD-200 SMA(M) ng : UV Resistant Nickel Plated Zin 205	ABS,
Cable Connector Material Weight (g) Rec. Torque for Mounting		1 meter CFD-200 SMA(M) ng : UV Resistant Nickel Plated Zin 205 4.018 N.m 9.8 N.m	ABS,
Cable Connector Material Weight (g) Rec. Torque for Mounting	Base :	1 meter CFD-200 SMA(M) ng : UV Resistant Nickel Plated Zin 205 4.018 N.m 9.8 N.m	ABS,
Cable Connector Material Weight (g) Rec. Torque for Mounting Max. Torque for Mounting	Base :	1 meter CFD-200 SMA(M) ng: UV Resistant Nickel Plated Zin- 205 4.018 N.m 9.8 N.m	ABS,

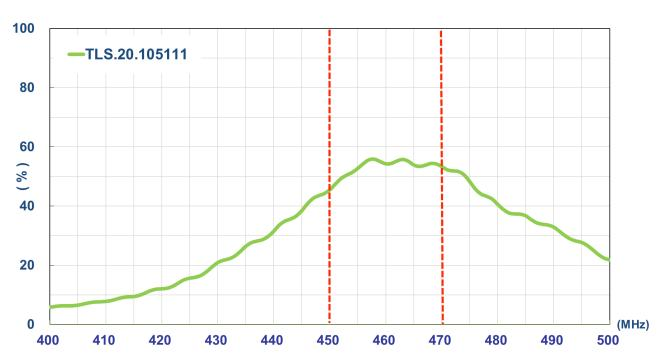


3. Antenna Characteristcs

3.1. Return Loss

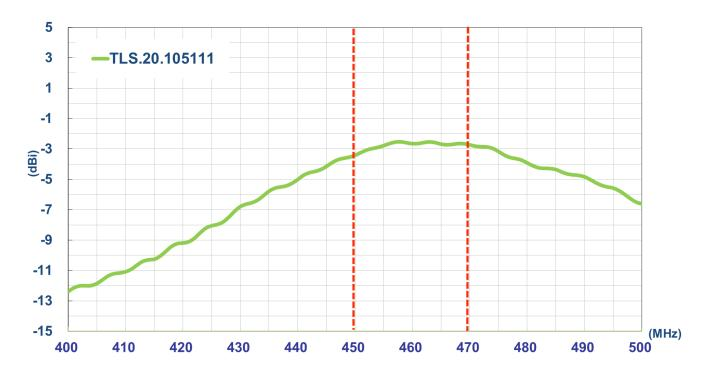


3.2. Efficiency

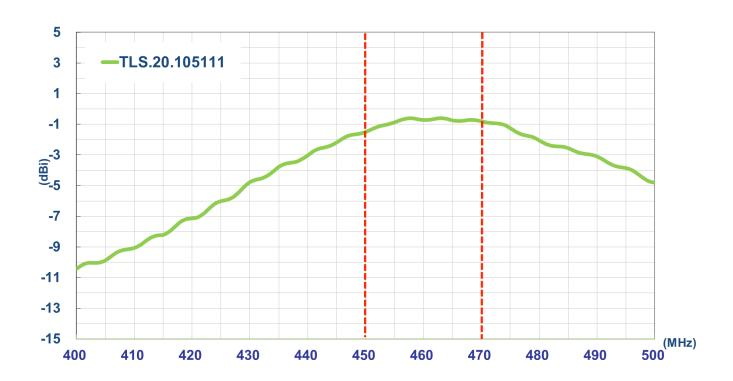




3.3. Average Gain



3.4. Peak Gain






4. Antenna Radiation Pattern

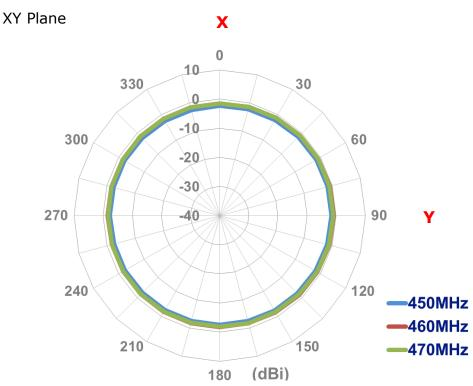
4.1. Measurement Setup

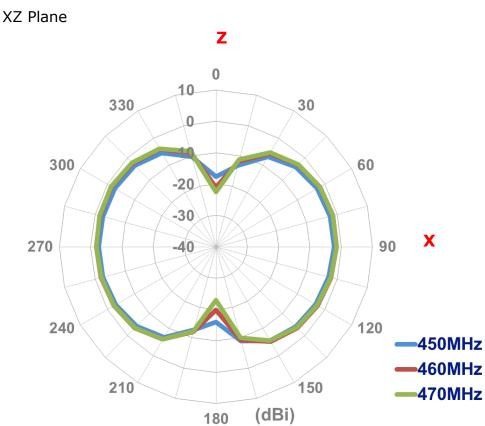
The TLS.20 antenna is tested in a CTIA certified ETS-Lindgren Anechoic Chamber. The test setup is shown below.





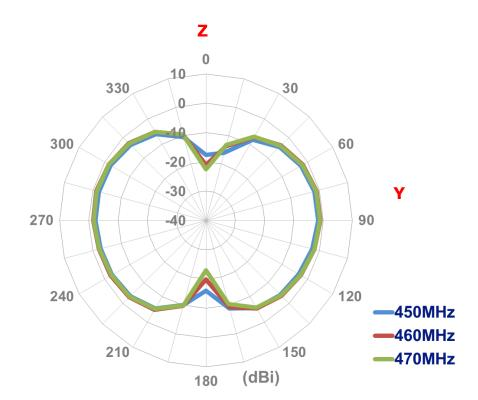
4.2. 2D Radiation Pattern







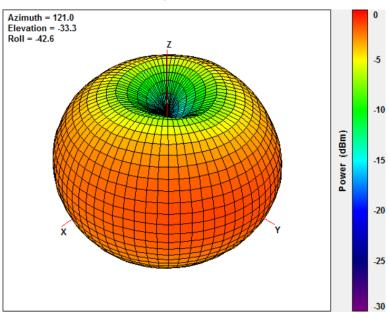
YZ Plane



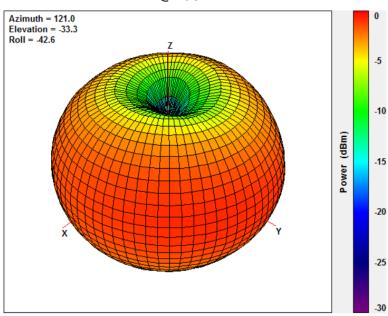


4.3. 3D Radiation Pattern

@450MHz

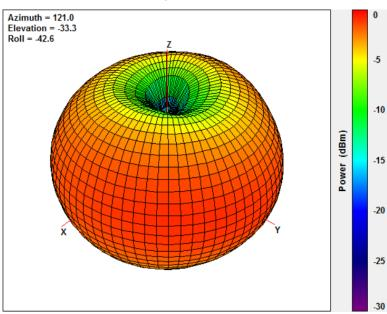


@460MHz



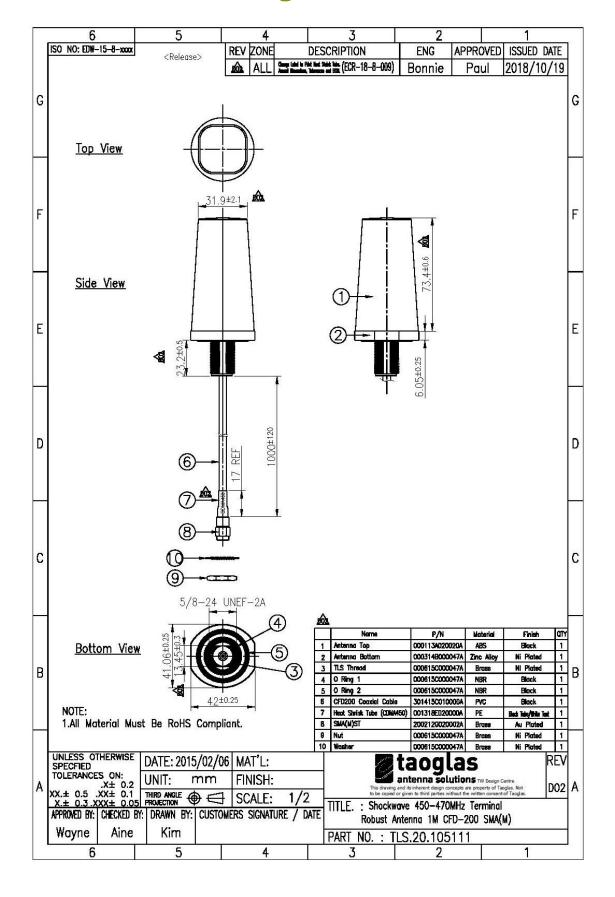


@470MHz



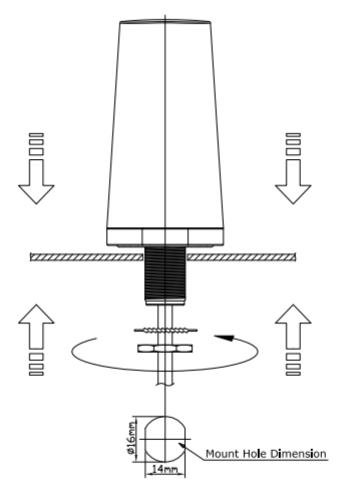


5. Mechanical Drawing





6. Installation



Recommended torque for mounting is 4.018 N.m or 41 kgf.cm Maximum torque for mounting is 9.8 N.m or 100 kgf.cm

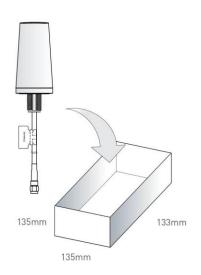


7. Packaging

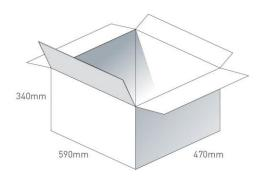
TLS.20.105111

Packaging Specifications

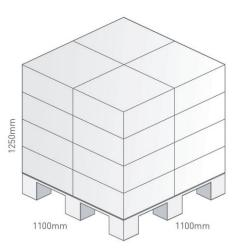
1 No. TLS.20.105111 per small box Box Dimensions - 135 x 135 x 133mm Weight - 280g



1 Outer Carton Carton Dimensions - 590 x 470 x 340mm 24 pcs TLS.20.105111 per carton Weight - 8.5Kg



Pallet Dimensions 1100*1100*1250mm 16 Cartons per Pallet 4 Cartons per layer 4 Layers





Taoglas makes no warranties based on the accuracy or completeness of the contents of this document and reserves the right to make changes to specifications and product descriptions at any time without notice.

Taoglas reserves the rights to this document and the information contained herein. Reproduction, use or disclosure to third parties without express permission is strictly prohibited.

Copyright © Taoglas Ltd.