

Specification

Patent Pending

Part No. : SWDP.2458.15.4.A.02

Product Name : 5dBi 15mm Embedded 2.4/5.8GHz Dual-Band

Wi-Fi Ceramic Patch Antenna

Feature : 15mm*15mm*4mm

2400MHz to 2500MHz 5150MHz to 5850Mhz

SMD Mount

Lightweight and Robust

Supports IEEE 802.11 Dual-Band Wi-Fi systems

Dual Linear Polarization for Higher Isolation

Tuned for 70x70mm Ground Plane

Automotive IATF16949 Production and Quality

Approved

RoHS compliant





1. Introduction

This revolutionary patent pending 5dBi, high efficiency, embedded ceramic patch antenna is designed for professional Wi-Fi dual-band IEEE 802.11 applications. This antenna is the smallest, highest gain off the shelf WiFi dual-band patch solution in the market today, enabling vastly improved coverage for applications in small devices where a directional antenna is applicable, where options until now have been limited to low gain chip antennas.

The SWDP.15's high gain and high efficiency performance is the perfect solution for directional dual-band Wi-Fi applications, which need long range, but require small compact embedded antennas. The much higher gain and efficiency of the SWDP.15 over smaller, less efficient, more omni-directional chip antennas (these typically have no more than 2dBi gain, 30% efficiencies) means it can deliver much longer range over a wide sector. At only 3.5 grams, it is lightweight yet robust. SMD mounting allows for high volume manufacturing applications.

Typical applications include:

- Access Points
- Tablets
- High definition, high throughput video streaming routers
- High data MIMO bandwidth routers
- Automotive
- Home and industrial in-wall Wi-Fi automation
- Drones/Quad-copters
- UAV
- Long range Wi-Fi remote control applications



The WDP patch antenna has two distinct linear polarizations on the 2.4 and 5.8GHz bands, increasing isolation between bands, thus reducing interference from neighbouring transmitters.

Custom tuning may be necessary on different ground-planes and in individual device environments. Custom tuned versions for different ground-planes and housing environments can be designed and supplied subject to NRE and a minimum order quantity. Contact your regional Taoglas office for support to integrate and test this antenna performance in your device.

2. Specification

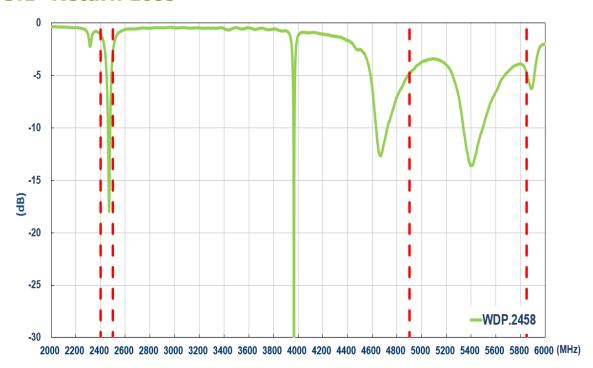
Electrical			
Frequency	2400~2500MHz	4900~5500MHz	5500~5850MHz
Efficiency (%)	48.45	44.95	42.64
Average Gain(dBi)	-3.15	-3.47	-3.70
Peak Gain(dBi)	5.70	5.29	4.03
Impedance	50Ω		
Polarization	Linear		
Input Power	10W		
Mechanical			
Dimensions	15x15x4 mm		
Weight	3.5g		
Environmental			
Operating and Storage Temperature Range	-40°C to 85°C		
Humidity	Non-condensing 65°C 95% RH		

^{*}All tests done on a 70*70mm ground plane

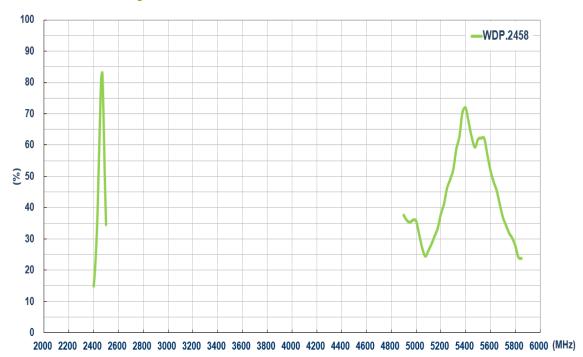


3. Antenna Characteristics

3.1 Return Loss

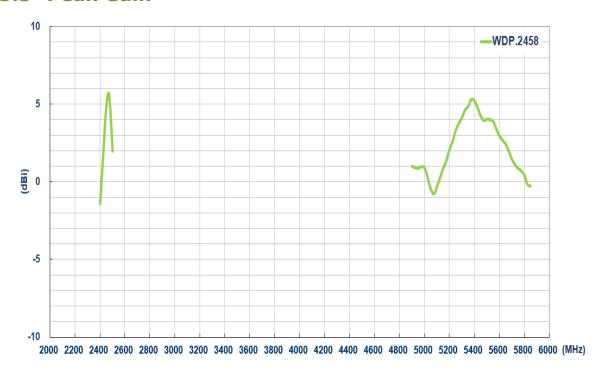


3.2 Efficiency

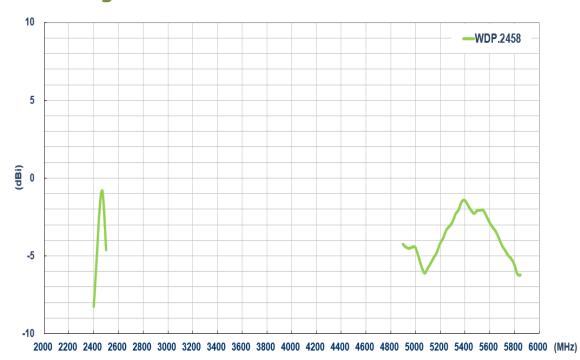




3.3 Peak Gain




3.4 Average Gain





4 Antenna Radiation Patterns

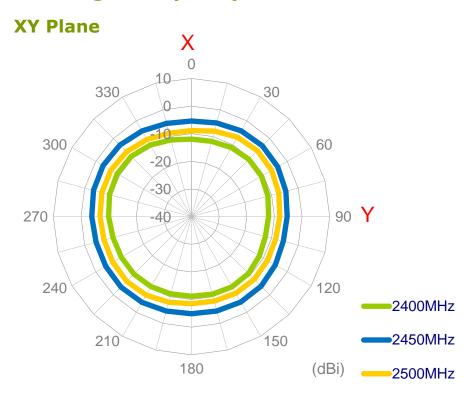
4.1 Antenna setup (On the 70x70mm ground plane)

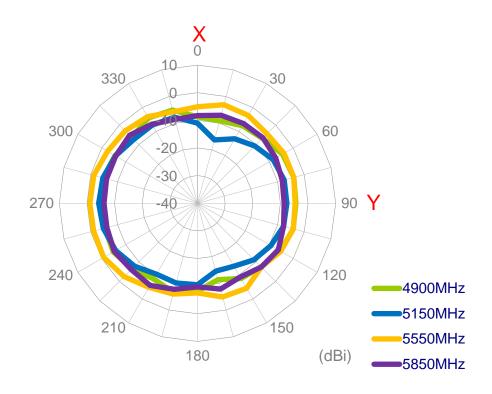


Antenna testing Setup in ETS Anechoic Chamber

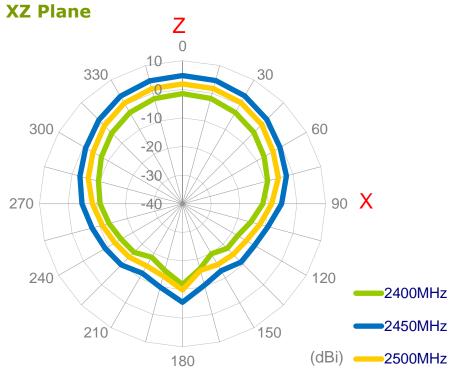


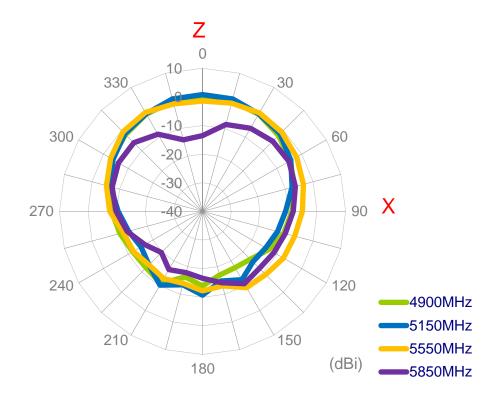
4.2 2D Radiation Patterns (On the 70x70mm ground plane)





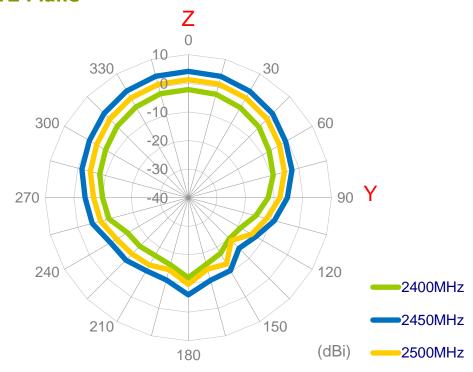


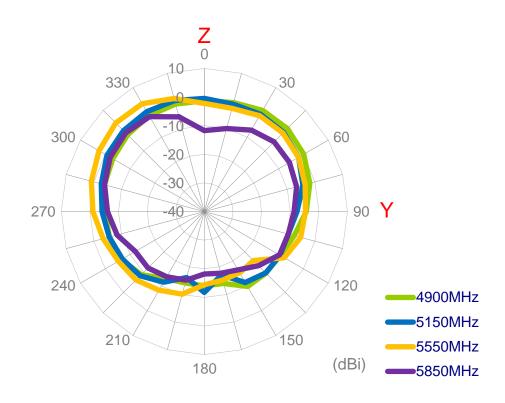






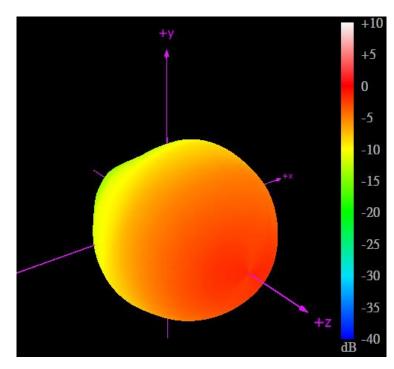
YZ Plane



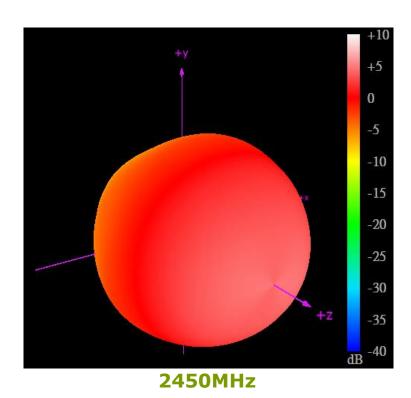




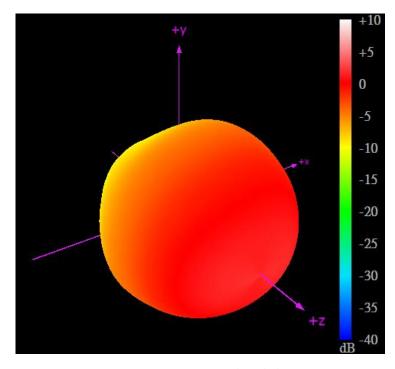
4.3 Antenna 3D Radiation Pattern(On the 70x70mm ground plane)



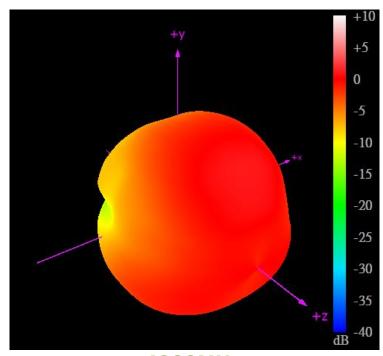
2400MHz





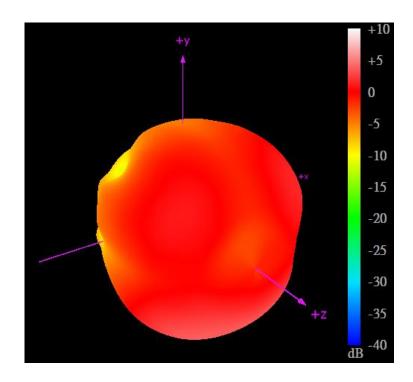


2500MHz

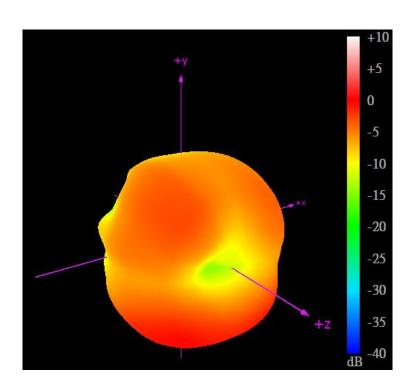


4900MHz





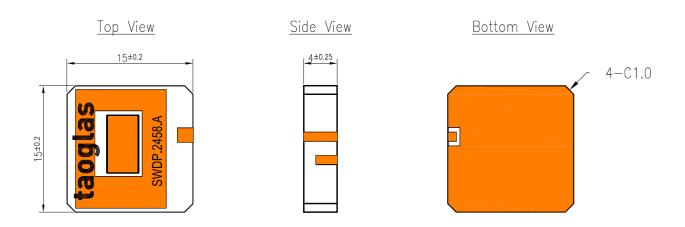
5550MHz

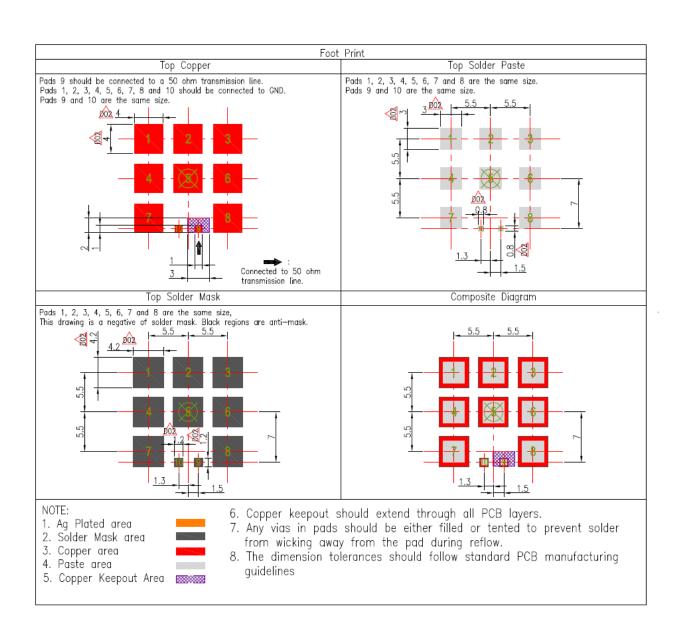


5850MHz



5 Mechanical Drawing (Unit: mm)

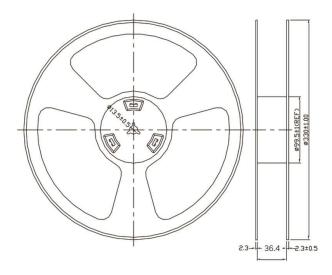




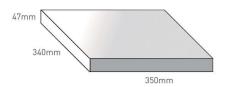


6 Packaging

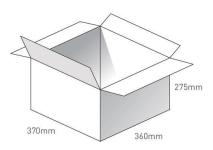
500 pc SDWP.2458.15.4.A.02 per reel Dimensions - Ø330*36.4mm



1 pc reel in small inner box Dimensions - 350*340*47mm



5 Reels / 2500 pcs in one carton Carton Dimensions - 370*360*275mm





Taoglas makes no warranties based on the accuracy or completeness of the contents of this document and reserves the right to make changes to specifications and product descriptions at any time without notice. Taoglas reserves all rights to this document and the information contained herein.

Reproduction, use or disclosure to third parties without express permission is strictly prohibited.

Copyright © Taoglas Ltd.