

Specification

Part No. A.03.C.1001111

40dB GPS/GALILEO Hercules Heavy Duty Product Name:

Screw Mount Antenna

For long cable lengths above 5M

Description Three Stage 40dB

Height 29mm Diameter 52mm

Cable: 10M RG-174 Connector: SMA(M)





1. Introduction

The A.03.C Hercules is a 40dB LNA high performance thread mount GPS/GALILEO antenna designed for external use on vehicles and outdoor assets where long cable lengths above 5 metres (15 feet) are used. Designed for heavy duty work with onepiece C&C machined nickel steel base plate and threads, there are also convenient side slots for running cables laterally. Durable UV resistant ABS housing is resistant to vandalism and direct attack. At only 29mm high it complies with the latest EU directives for height restrictions, whilst also enabling covert operation with a diameter of 52mm.

Because it is a GPS/Galileo it is used for all location based services such as large fleet vehicle tracking, remote monitoring, telematics, M2M applications and timing for base stations.

Cable lengths, types and connectors are fully customizable.

For cable lengths below 5M please use our 28dB LNA **A.01.C** model.



2. Specifications

	ELECTRICAL	
Frequency	1575.42MHz±2MHz	
Dimensions	Height 29mm Diameter 52mm Thread Diameter 18mm	
Impedance	50 ohm	
VSWR	2.0 Max	
Gain	LNA Gain 40dB typically Passive Gain at Zenith 5.0dB Gain at 10 o elevation: -1.0 dBi typ. Antenna Gain at 90 degrees 41.5 ± dBic	
Axial ratio	3.0 dB max	
Polarization	RHCP	
Noise Figure	1.5 dB max.	
Operating Temperature	-40°C ~ +85°C	
Out Band Rejection	fo = 1575.42 MHz fo \pm 20 MHz 7dB Min. fo \pm 30 MHz 12dB Min. fo \pm 50 MHz 20dB Min. fo \pm 100 MHz 30dB Min.	
Storage Temperature	-40°C ~ +95°C	
Cable/Connectors	Standard RG174 , ψ2.7 ± 0.2mm , Black Cable Loss -1.3dB per Meter Standard Cable Length 10M SMA(M) Connector Cables and Connectors Fully Customizable	
Input Voltage	At 1.8V Max 8mA At 3.0V Max 10mA At 5.0V Max 12mA	
Protection	IP67 & IP69K	

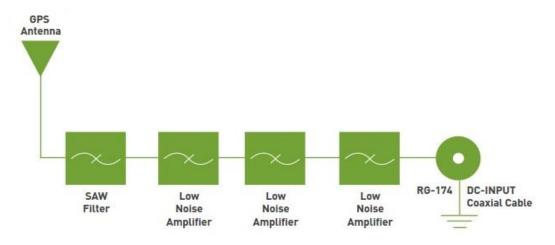


MECHANICAL						
Housing	UV resistant PC					
Thread and Base Plate	One piece C&C'd Nickel Steel					
Sealing Foam	CR4305 with 3M9448B double-side adhesive					
Waterproof	IP67 & IP69K					
Thread Diameter	18mm					
Recommended Torque Setting for Mounting	24.5N·m					
Maximum Torque Setting for Mounting	29.4N·m					
Weight(g)	224					
	LNA					
Frequency Range	1575.42 ± 10 MHz					
Gain	Typ.34dB (At 1.8V) Typ.40dB Min.38dB (At 3V) Typ.40dB Min.38dB (At 5V)					
Noise Figure	1.5dB Max. (+ 25 °C ± 5°C)					
Output Impedance	50Ω					
Outer Band Attenuation	F0=1575.42MHz F0±50MHz 20dB min F0±100MHz 25dB min					
Output VSWR	Max 2.0					



3. LNA

3.1. LNA Functional Circuit



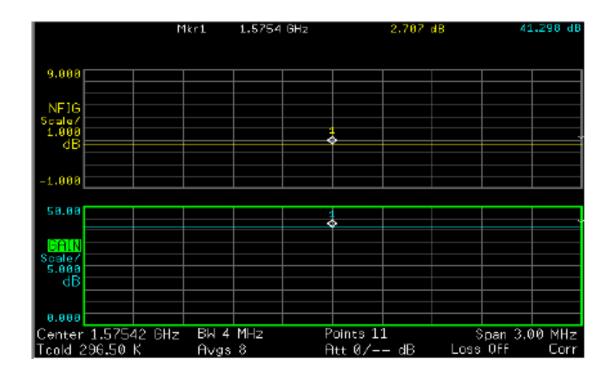
3.2. LNA Gain at DC 3V



SPE-12-8-133/D/WY



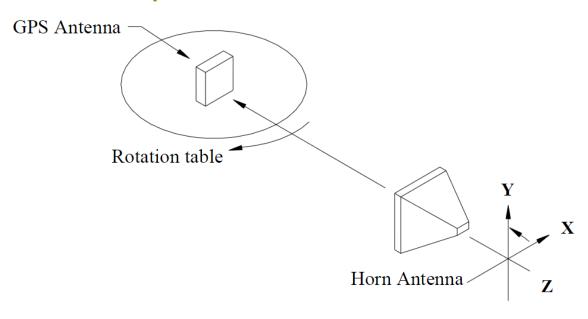
3.3. LNA Noise Figure at DC 3V



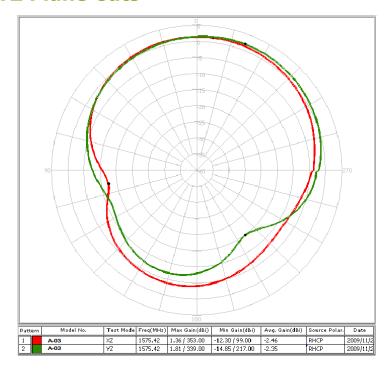


4. Radiation Patterns

4.1. Test Setup

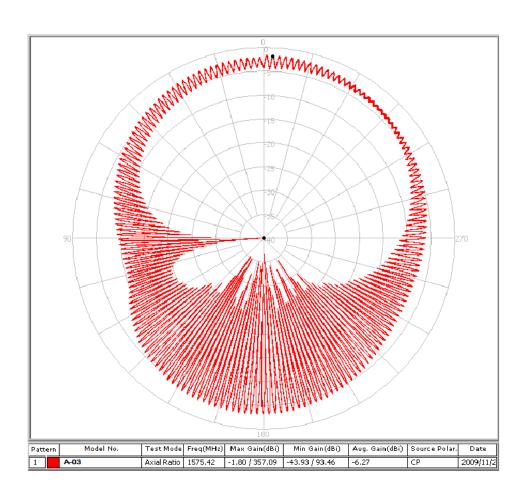


4.2. XZ and YZ Plane Cuts



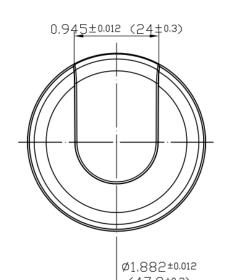


5. Axial Ratio



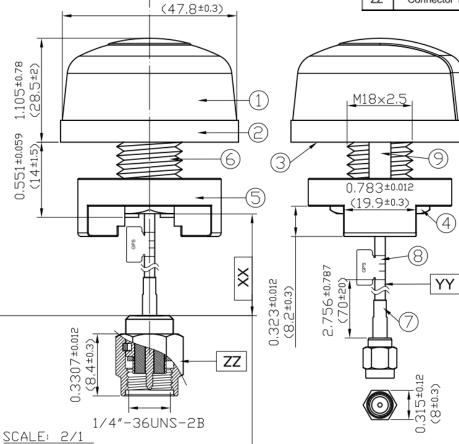


6. Mechanical Drawing

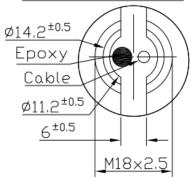


	Name	Material	Finish	QTY
1	Housing	PC	Black	1
2	Closed Cell Foam	CR 4305	Black	1
3	3M Double Adhesive	3M 9448 WC	White Liner	1
4	M18 Inner Nut	Carbon Steel	Ni Plated	1
5	Outer Nut Cover	ABS	Black	1
6	Bottom Base	Zinc alloy	Ni Plated	1
7	Heat Shrink Tube	PE	Black	1
8	GPS Label	Coated Paper	Orange	1
9	Rubber Stopper	Siliocn Rubber	Black	1

	Name	Spec	Finish	QTY
XX	Cable Length	10000 ±150 mm		1
YY	Cable Type	RG 174	Black	1
ZZ	Connector Type	SMA(M) Straight	Gold	1

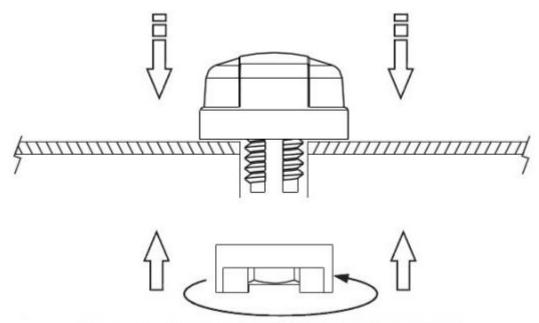


Bottom Thread View





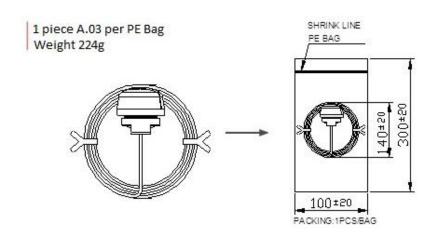
7. Installation

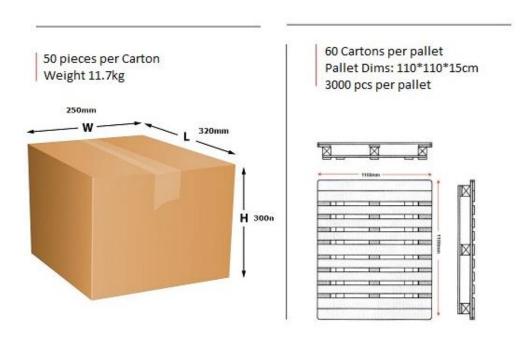


Recommended torque for Mounting is 24.5N·m Maximum torque for mounting is 29.4N·m



8. Packaging







Taoglas makes no warranties based on the accuracy or completeness of the contents of this document and reserves the right to make changes to specifications and product descriptions at any time without notice. Taoglas reserves all rights to this document and the information contained herein.

Reproduction, use or disclosure to third parties without express permission is strictly prohibited.

Copyright © Taoglas Ltd.