

Glass Passivated Super Fast Rectifiers

FEATURES

- Glass passivated chip junction
- High current capability, Low VF
- High reliability
- High surge current capability
- Low power loss
- Compliant to RoHS Directive 2011/65/EU and in accordance to WEEE 2002/96/EC
- Halogen-free according to IEC 61249-2-21 definition

MECHANICAL DATA

Case: DO-201AD

Molding compound, UL flammability classification rating 94V-0 Base P/N with suffix "G" on packing code - green compound (halogen-free) Base P/N with prefix "H" on packing code - AEC-Q101 qualified Terminal: Matte tin plated leads, solderable per JESD22-B102 Meet JESD 201 class 1A whisker test with prefix "H" on packing code meet JESD 201 class 2 whisker test Weight: 1.1 g (approximately)



DO-201AD



	SYMBOL	SF	SF	SF	SF	SF	SF	SF	SF	UNIT
PARAMETER		31G	32G	33G	34G	35G	36G	37G	38G	
Maximum repetitive peak reverse voltage	V _{RRM}	50	100	150	200	300	400	500	600	V
Maximum RMS voltage	V _{RMS}	35	70	105	140	210	280	350	420	V
Maximum DC blocking voltage	V _{DC}	50	100	150	200	300	400	500	600	V
Maximum average forward rectified current	I _{F(AV)}					3	•			Α
Peak forward surge current, 8.3 ms single half sine-wave superimposed on rated load	I _{FSM}	125					A			
Maximum instantaneous forward voltage (Note 1) @ 3 A	V _F	0.95 1.3			.3	1.7		V		
Maximum reverse current @ rated VR T_J =25 $^{\circ}C$ T_J =125 $^{\circ}C$	I _R	5 100					μA			
Maximum reverse recovery time (Note 2)	Trr	35				ns				
Typical junction capacitance (Note 3)	Cj 80 60					pF				
Typical thermal resistance	$egin{array}{c} {\sf R}_{{ heta jL}} \ {\sf R}_{{ heta jL}} \ {\sf R}_{{ heta jA}} \end{array}$	9 10 35					^o C/W			
Operating junction temperature range	TJ	- 55 to +150					°C			
Storage temperature range	T _{STG}	- 55 to +150					°C			

Note 2: Reverse Recovery Test Conditions: I_F =0.5A, I_R =1.0A, I_{RR} =0.25A

Note 3: Measured at 1 MHz and Applied Reverse Voltage of 4.0V D.C.



SF31G thru SF38G

Taiwan Semiconductor

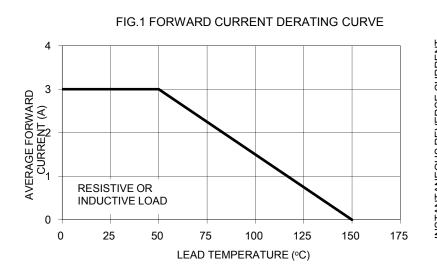
ORDERING INFORMATION						
PART NO. AEC-Q101		PACKING GREEN COMPOUND		PACKAGE	PACKING	
	QUALIFIED	CODE	CODE			
SF3xG (Note 1)	Prefix "H"	A0	- Suffix "G"	DO-201AD	500 / Ammo box	
		R0		DO-201AD	1,250 / 13" Paper reel	
		B0		DO-201AD	500 / Bulk packing	
		X0		DO-201AD	Forming	

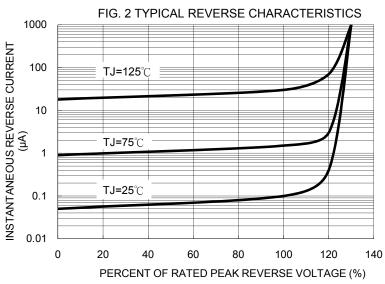
Note 1: "x" defines voltage from 50V (SF31G) to 600V (SF38G)

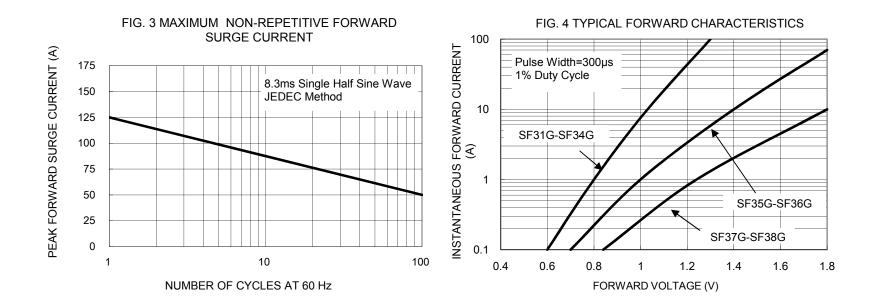
EXAMPLE							
PREFERRED P/N	PART NO.	AEC-Q101 QUALIFIED	PACKING CODE	GREEN COMPOUND CODE	DESCRIPTION		
SF38G A0	SF38G		A0				
SF38G A0G	SF38G		A0	G	Green compound		
SF38GHA0	SF38G	Н	A0		AEC-Q101 qualified		

RATINGS AND CHARACTERISTICS CURVES

(TA=25 $^{\circ}$ C unless otherwise noted)





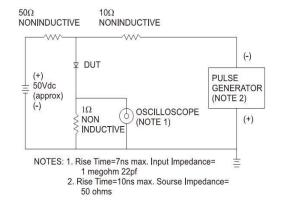


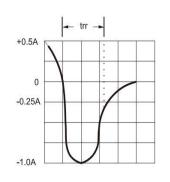
Document Number: DS_D1405024



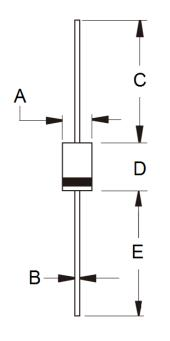
FIG. 5 TYPICAL JUNCTION CAPACITANCE

FIG.6- REVERSE RECOVERY TIME CHARACTERISTIC AND TEST CIRCUIT DIAGRAM





PACKAGE OUTLINE DIMENSIONS



DIM.	Unit	(mm)	Unit (inch)			
	Min	Max	Min	Max		
А	5.00	5.60	0.197	0.220		
В	1.20	1.30	0.048	0.052		
С	25.40	-	1.000	-		
D	8.50	9.50	0.335	0.375		
E	25.40	-	1.000	-		

MARKING DIAGRAM



- P/N = Specific Device Code
- G = Green Compound
- YWW = Date Code
- F = Factory Code

Document Number: DS_D1405024



Notice

Specifications of the products displayed herein are subject to change without notice. TSC or anyone on its behalf, assumes no responsibility or liability for any errors inaccuracies.

Information contained herein is intended to provide a product description only. No license, express or implied, to any intellectual property rights is granted by this document. Except as provided in TSC's terms and conditions of sale for such products, TSC assumes no liability whatsoever, and disclaims any express or implied warranty, relating to sale and/or use of TSC products including liability or warranties relating to fitness for a particular purpose, merchantability, or infringement of any patent, copyright, or other intellectual property right.

The products shown herein are not designed for use in medical, life-saving, or life-sustaining applications. Customers using or seling these products for use in such applications do so at their own risk and agree to fully indemnify TSC for any damages resulting from such improper use or sale.

Document Number: DS_D1405024