

EMIF01-TV01F3

Single line IPAD[™], EMI filter and ESD protection

Features

- EMI symmetrical (I/O) low-pass filter
- High efficiency EMI filtering
- Lead-free package
- 400 µm pitch
- Very low PCB space occupation: 0.6 mm²
- Very thin package: 0.6 mm
- High reliability offered by monolithic integration
- Reduction of parasitic elements through CSP integration

Complies with the following standards

- IEC 61000-4-2 level 4 on internal and external pins:
 - 15 kV (air discharge)
 - 8 kV (contact discharge)
- MIL STD 883F Method 3015.7 Class 3

Application

■ TV analog signal in TV_OUT interface

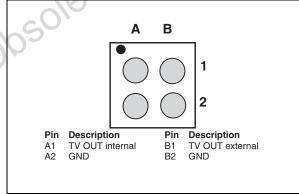
Description

The EMIF01-TV01F3 is a highly integrated array designed to suppress EMI/RFI noise and provide impedance matching for mobile phone and portable applications. The EMIF01-TV01F3 is in a Flip Chip package to offer space saving and high RF performance.

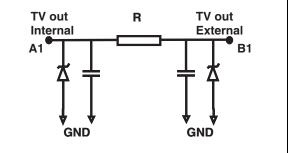
This low pass filter includes ESD protection circuitry which prevents damage to the protected device when subjected to ESD surges up to 15 kV.











TM: IPAD is a trademark of STMicroelectronics.

Characteristics 1

Table 1. Absolute maximum ratings

Symbol	Parameter and test conditions	Value	Unit
V _{PP}	Internal pins (A1) and external pin (B1): ESD discharge IEC 61000-4-2, air discharge ESD discharge IEC 61000-4-2, contact discharge	15 8	kV
Tj	Maximum junction temperature	125	°C
T _{op}	Operating temperature range	-30 to +85	o∘c
Р	Maximum power dissipation	80	°C
T _{stg}	Storage temperature range	-55 to 150	°C
Table 2.	Electrical characteristics (T _{amb} = 25 °C)	,	

Electrical characteristics (T_{amb} = 25 °C) Table 2.

	Symbol	Parameters	0			
	V _{BR}	Breakdown voltage				
	I _{RM}	Leakage current @ V _{RM}				
	V _{RM}	Stand-off voltage				
	V _{CL}	Clamping voltage				
	R _d	Dynamic impedance				→ V
	I _{PP}	Peak pulse current				
	R _{I/O}	Series resistance between Input & Output	Slope = 1/Rd			
	C _{line}	Input capacitance per line				
	Symbol	Test conditions	Min	Тур	Мах	Unit
10	V _{BR}	I _R = 1 mA	6		8	V
00501	I _{RM}	V _{RM} = 3 V			0.2	μA
	R	Tolerance ± 5 %		75		Ω
	Cline	@ 0 V		30	35	pF



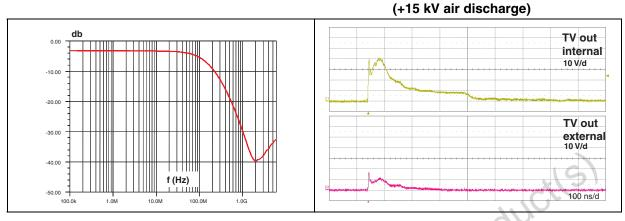
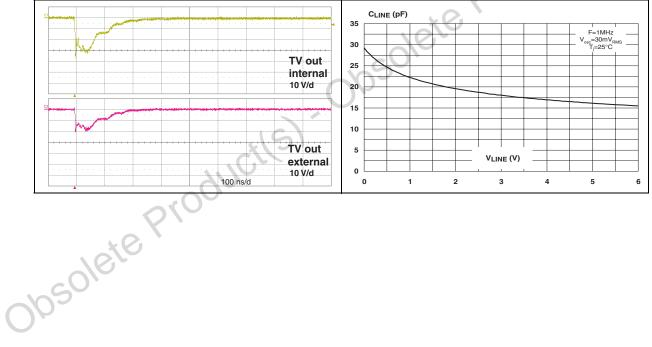


Figure 3. S21 (db) attenuation measurement Figure 4. ESD response to IEC61000-4-2





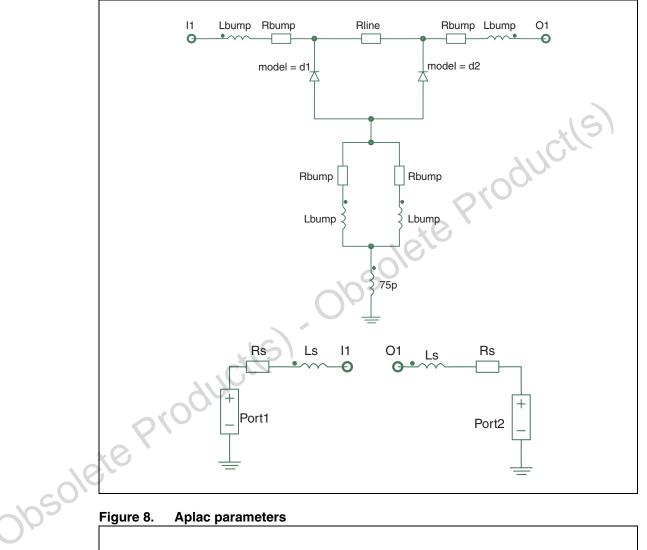




57

Application information 2






Aplac parameters

Variables aplacvar Rline 75 aplacvar C_d1 17.5p aplacvar C_d2 17.5p aplacvar Ls 950pH aplacvar Rs 150m aplacvar Lbump96pH aplacvar Rbump 20m aplacvar Lgnd 75pH	Diode D1 BV=7 IBV=1m CJO=C_d1 M=0.28 RS=0.48 VJ=0.6 TT=100n	Diode D2 BV=7 IBV=1m CJO=C_d2 M=0.28 RS=0.7 VJ=0.6 TT=100n
---	--	---

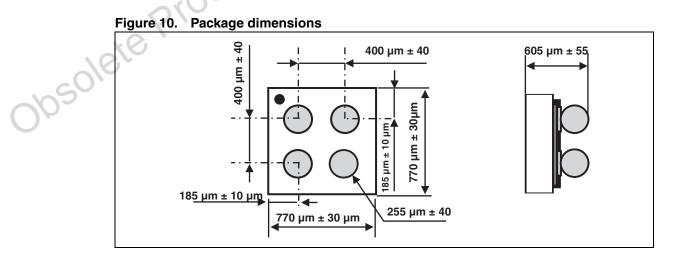
3 Ordering information scheme

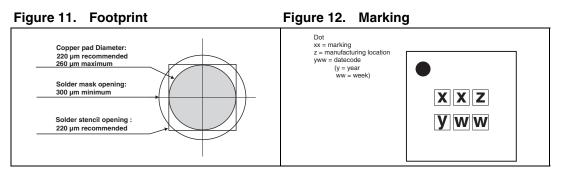
Figure 9. Ordering information scheme



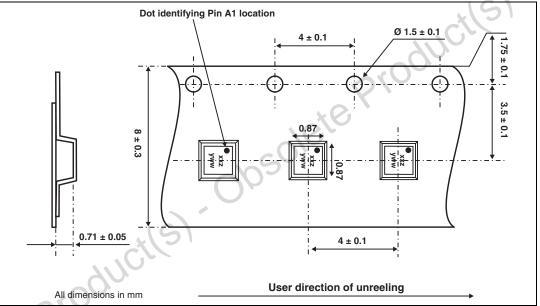
4 Package information

In order to meet environmental requirements, ST offers these devices in different grades of ECOPACK[®] packages, depending on their level of environmental compliance. ECOPACK[®] specifications, grade definitions and product status are available at: <u>www.st.com</u>. ECOPACK[®] is an ST trademark.









Note:

More information is available in the application notes:

AN2348: "STMicroelectronics 400 micro-metre Flip Chip: Package description and recommendation for use"

AN1751: "EMI filters: Recommendations and measurements"

5

Ordering information

Table 3.	Ordering	information
----------	----------	-------------

Order code	Marking	Package	Weight	Base qty	Delivery mode
EMIF01-TV01F3	HC	Flip Chip	0.79 mg	5000	Tape and reel 7"



6 Revision history

Table 4.Document revision history

	Date	Revision	Changes	
	09-Feb-2006	1	Initial release.	
	28-Apr-2008	2	Updated ECOPACK statement. Updated <i>Figure 9</i> , <i>Figure 10</i> , and <i>Figure 13</i> . Reformatted to current standards.	
	26-May-2011	3	Updated figure in <i>Table 2.</i> Updated ECOPACK statement.	
26-May-2011 3 Updated figure in Table 2. Updated ECOPACK statement.				



Please Read Carefully:

Information in this document is provided solely in connection with ST products. STMicroelectronics NV and its subsidiaries ("ST") reserve the right to make changes, corrections, modifications or improvements, to this document, and the products and services described herein at any time, without notice.

All ST products are sold pursuant to ST's terms and conditions of sale.

Purchasers are solely responsible for the choice, selection and use of the ST products and services described herein, and ST assumes no liability whatsoever relating to the choice, selection or use of the ST products and services described herein.

No license, express or implied, by estoppel or otherwise, to any intellectual property rights is granted under this document. If any part of this document refers to any third party products or services it shall not be deemed a license grant by ST for the use of such third party products or services, or any intellectual property contained therein or considered as a warranty covering the use in any manner whatsoever of such third party products or services or services or any intellectual property contained therein.

UNLESS OTHERWISE SET FORTH IN ST'S TERMS AND CONDITIONS OF SALE ST DISCLAIMS ANY EXPRESS OR IMPLIED WARRANTY WITH RESPECT TO THE USE AND/OR SALE OF ST PRODUCTS INCLUDING WITHOUT LIMITATION IMPLIED WARRANTIES OF MERCHANTABILITY, FITNESS FOR A PARTICULAR PURPOSE (AND THEIR EQUIVALENTS UNDER THE LAWS OF ANY JURISDICTION), OR INFRINGEMENT OF ANY PATENT, COPYRIGHT OR OTHER INTELLECTUAL PROPERTY RIGHT.

UNLESS EXPRESSLY APPROVED IN WRITING BY AN AUTHORIZED ST REPRESENTATIVE, ST PRODUCTS ARE NOT RECOMMENDED, AUTHORIZED OR WARRANTED FOR USE IN MILITARY, AIR CRAFT, SPACE, LIFE SAVING, OR LIFE SUSTAINING APPLICATIONS, NOR IN PRODUCTS OR SYSTEMS WHERE FAILURE OR MALFUNCTION MAY RESULT IN PERSONAL INJURY, DEATH, OR SEVERE PROPERTY OR ENVIRONMENTAL DAMAGE. ST PRODUCTS WHICH ARE NOT SPECIFIED AS "AUTOMOTIVE GRADE" MAY ONLY BE USED IN AUTOMOTIVE APPLICATIONS AT USER'S OWN RISK.

Resale of ST products with provisions different from the statements and/or technical features set forth in this document shall immediately void any warranty granted by ST for the ST product or service described herein and shall not create or extend in any manner whatsoever, any liability of ST.

ST and the ST logo are trademarks or registered trademarks of ST in various countries.

Information in this document supersedes and replaces all information previously supplied.

The ST logo is a registered trademark of STMicroelectronics. All other names are the property of their respective owners.

© 2011 STMicroelectronics - All rights reserved

STMicroelectronics group of companies

Australia - Belgium - Brazil - Canada - China - Czech Republic - Finland - France - Germany - Hong Kong - India - Israel - Italy - Japan -Malaysia - Malta - Morocco - Singapore - Spain - Sweden - Switzerland - United Kingdom - United States of America

www.st.com

