## **PLT5 510**

### Metal Can® TO56

Green Laser Diode in TO56 Package













## **Applications**

- Health Monitoring (Heart Rate Monitoring, Pulse Oximetry)
- Measurement Levelling

- Projection Home LED & Laser
- Projection Professional LED & Laser
- Stage Lighting (LED & Laser)

### Features:

- Optical output power (continuous wave): 10 mW ( $T_c = 25$ °C)
- Typical emission wavelength: 515 nm
- Efficient radiation source for cw and pulsed operation
- Single tranverse mode semiconductor laser
- High modulation bandwidth
- TO56 package with photo diode

## **Ordering Information**

Туре	Peak output power	Ordering Code
	typ.	
	$P_{opt}$	
PLT5 510	10 mW	Q65111A6310



# **Maximum Ratings**

T<sub>case</sub> = 25 °C

Parameter	Symbol		Values
Operating temperature	T <sub>op</sub>	min.	-20 °C
	σ <sub>p</sub>	max.	60 °C
Storage temperature	T <sub>stg</sub>	min.	-40 °C
	3.9	max.	85 °C
Junction temperature	$T_{j}$	max.	120 °C
Forward current 1)	I <sub>F</sub>	max.	120 mA
Reverse voltage 2)	$V_{R}$	max.	2 V
Soldering temperature	T <sub>s</sub>	max.	260 °C
t <sub>max</sub> = 10 s			

Operation outside these conditions may damage the device. Operation at the maximum ratings influences lifetime.



## **Characteristics**

 $P_{opt}$  = 10 mW;  $T_{case}$  = 25 °C

Parameter	Symbol		Values
Operating current 1)	l <sub>op</sub>	typ. max.	55 mA 80 mA
Operating voltage 3)	V <sub>op</sub>	typ. max.	5.0 V 6.6 V
Peak wavelength 4)	$\lambda_{\sf peak}$	min. typ. max.	510 nm 515 nm 530 nm
Spectral bandwidth (FWHM)	Δλ	typ.	2 nm
Beam divergence (FWHM) parallel to pn-junction	$\Theta_{\parallel}$	min. typ. max.	5 ° 7 ° 9 °
Beam divergence (FWHM) perpendicular to pn-junction	Θ_	min. typ. max.	19 ° 22 ° 25 °
Beam pointing accuracy 5)	$\Delta\theta_{\parallel},\Delta\theta_{\perp}$	min. max.	-3 ° 3 °
Threshold current	I <sub>th</sub>	typ. max.	30 mA 55 mA
TE polarization	P <sub>TE</sub>	typ.	100:1
Modulation frequency	f	min.	100 MHz
Monitor current $^{6)7)}$ V <sub>R</sub> = 5 V	I <sub>m</sub>	min. max.	50 μA 350 μA
Thermal resistance junction case real	$R_{thJC}$	typ.	34 K / W

Info: according to OS-IN-2019-028



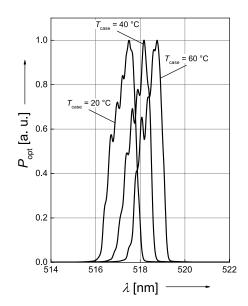
# **Wavelength Groups**

 $P_{opt}$  = 10 mW;  $T_{case}$  = 25°C

Group	Peak wavelength 8)	Peak wavelength 8)	
	min.	max.	
	$\lambda_{\sf peak}$	$\lambda_{peak}$	
B1	510 nm	515 nm	
B2	515 nm	520 nm	
B3	520 nm	530 nm	

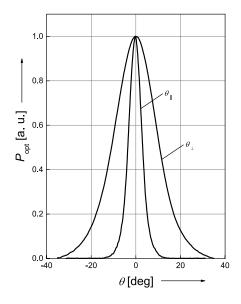
# Relative Spectral Emission 9), 10)

 $P_{opt} = f(\lambda)$ 



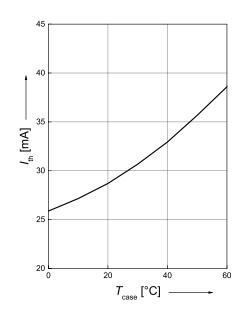
## Beam Divergence 9), 10)

$$P_{opt} = f(\Theta)$$



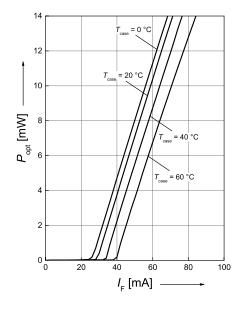
## **Threshold Current**

$$I_{th} = f(T_{C})$$



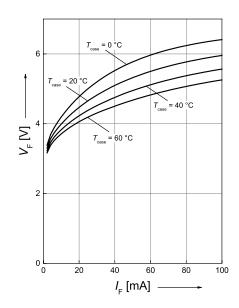
# Optical Output Power 9), 10)

$$P_{opt} = f(I_F)$$

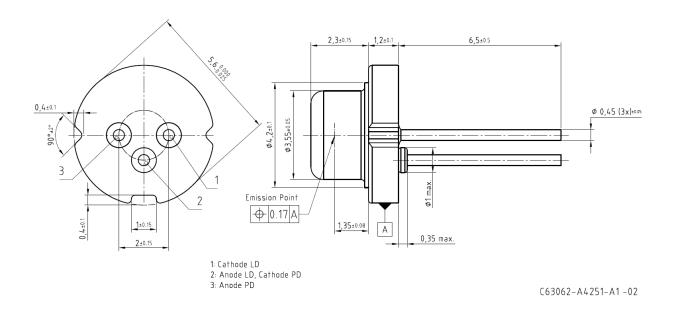


# Opt. Power / Forward Voltage 9), 10)

$$V_F = f(I_F)$$



# **Dimensional Drawing** 11)

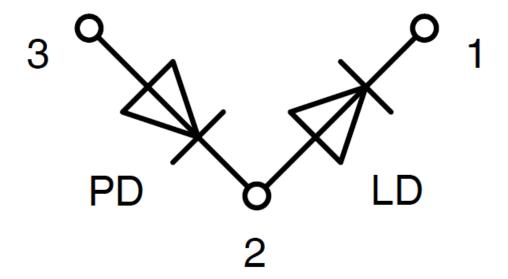


## **Further Information:**

**Approximate Weight:** 313.0 mg



# **Electrical Internal Circuit**



Pin	Description
PIN 1	LD Cathode
PIN 2	LD Anode, PD Cathode (case)
PIN 3	PD Anode

### **Notes**

Depending on the mode of operation, these devices emit highly concentrated visible and non visible light which can be hazardous to the human eye. Products which incorporate these devices have to follow the safety precautions given in IEC 60825-1.

Subcomponents of this device contain, in addition to other substances, metal filled materials including silver. Metal filled materials can be affected by environments that contain traces of aggressive substances. Therefore, we recommend that customers minimize device exposure to aggressive substances during storage, production, and use. Devices that showed visible discoloration when tested using the described tests above did show no performance deviations within failure limits during the stated test duration. Respective failure limits are described in the IEC60810.

#### Important notes of operation for laser diode

#### a) Electrical operation

OSRAMs laser diodes are designed for maximum performance and reliability. Operating the laser diode above the maximum rating even for very short periods of time can damage the laser diode or reduce its lifetime. The laser diode must be operated with a suitable power supply with minimized electrical noise. The laser diode is very sensitive to electrostatic discharge (ESD). Proper precautions must be taken.

### b) Mounting instructions

In order to maintain the lifetime of the laser diode proper heat management is essential. Due to the design of the laser diode heat is dissipated only through the base plate of the diode's body. A proper heat conducting interconnection between the diodes base plate and the heat sink must be maintained.

For further application related information please visit www.osram-os.com/appnotes



### **Disclaimer**

#### Attention please!

The information describes the type of component and shall not be considered as assured characteristics. Terms of delivery and rights to change design reserved. Due to technical requirements components may contain dangerous substances.

For information on the types in question please contact our Sales Organization.

If printed or downloaded, please find the latest version on the OSRAM OS website.

#### **Packing**

Please use the recycling operators known to you. We can also help you – get in touch with your nearest sales office. By agreement we will take packing material back, if it is sorted. You must bear the costs of transport. For packing material that is returned to us unsorted or which we are not obliged to accept, we shall have to invoice you for any costs incurred.

### Product and functional safety devices/applications or medical devices/applications

OSRAM OS components are not developed, constructed or tested for the application as safety relevant component or for the application in medical devices.

OSRAM OS products are not qualified at module and system level for such application.

In case buyer – or customer supplied by buyer – considers using OSRAM OS components in product safety devices/applications or medical devices/applications, buyer and/or customer has to inform the local sales partner of OSRAM OS immediately and OSRAM OS and buyer and /or customer will analyze and coordinate the customer-specific request between OSRAM OS and buyer and/or customer.



### Glossary

- Operating/Forward current: IF is measured with an internal reproducibility of  $\pm 7$  % (acc. to GUM with a coverage factor of k = 3).
- Reverse Operation: Reverse Operation of 10 hours is permissible in total. Continuous reverse operation is not allowed.
- Operating/Forward voltage: VF is measured with an internal reproducibility of  $\pm 0.05$  V (acc. to GUM with a coverage factor of k = 3).
- Wavelength:  $\lambda$  peak is measured with an internal reproducibility of ±0.3 nm (acc. to GUM with a coverage factor of k = 3).
- <sup>5)</sup> **Beam pointing accuracy:** The values may contain measurement deviations.
- Monitor current: Monitor current refers to a reverse voltage of VRPD = 5 V. Monitor current is for short time power reference purpose only. Not guaranteed for accuracy.
- Monitor current: For reference only.
- Wavelength: The wavelengths are measured with a tolerance of ±1 nm.
- Typical Values: Due to the special conditions of the manufacturing processes of semiconductor devices, the typical data or calculated correlations of technical parameters can only reflect statistical figures. These do not necessarily correspond to the actual parameters of each single product, which could differ from the typical data and calculated correlations or the typical characteristic line. If requested, e.g. because of technical improvements, these typ. data will be changed without any further notice.
- <sup>10)</sup> **Testing temperature:** TA = 25°C (unless otherwise specified)
- Tolerance of Measure: Unless otherwise noted in drawing, tolerances are specified with ±0.1 and dimensions are specified in mm.



### PLT5 510

Revision History		
Version	Date	Change
1.2	2019-03-28	New Layout
1.3	2019-04-01	Glossary Characteristics
1.4	2019-12-17	Characteristics
1.4	2020-04-17	Characteristics



Published by OSRAM Opto Semiconductors GmbH EU RoHS and China RoHS compliant product Leibnizstraße 4, D-93055 Regensburg www.osram-os.com © All Rights Reserved.

此产品符合欧盟 RoHS 指令的要求;

按照中国的相关法规和标准,不含有毒有害物质或元素。

