Memory Back-Up Capacitors

NEZHL Series

FEATURES

- DOUBLE LAYER CAPACITOR
- WIDE TEMPERATURE (-40°C~ +85°C)
- SUITABLE FOR FLOW SOLDERING
- LEAD-FREE FINISH

CHARACTERISTICS

Rated Voltage Range	5.5VDC			
Rated Capacitance Range	0.047F ~ 1.0F (47,000µF ~ 1,000,000µF)	Super Capacitor		
Operating Temp. Range	-40°C ~ +85°C	Application Guide		
Capacitance Tolerance	+80%/-20% (Z)			
Load Life Test @ 85°C 1,000 hours	Δ Capacitance Change	Less than ±30% of initial measured value		
	Maximum ESR	Less than 400% of the specified maximum value		
Temperature Characteristics -40°C & +85°C	Δ Capacitance Change	Within ±30% of 20°C value		
	Maximum ESR	@ -40°C x7, @ +85°C x5 of 20°C value		
Shelf Life @ +85°C (1,000 hours)	Δ Capacitance Change	Less than ±30% of initial measured value		
	Maximum ESR	Less than 400% of the specified maximum value		

RoHS

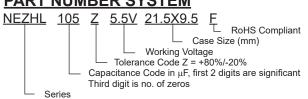
Compliant includes all homogeneous materials

STANDARD VALUES AND SPECIFICATIONS

NIC P/N	Case Size (mm)	Capacitance (F)	Holding Voltage (VDC min.)*	Max. Leakage Current @ minutes (μA)	Max. ESR @ 1KHz (Ω)
NEZHL473Z5.5V13.5X9.5F	13.5X9.5	0.047	4.0	69 @ 30 minutes	40
NEZHL104Z5.5V13.5X9.5F	13.5X9.5	0.1	4.0	100 @ 30 minutes	40
NEZHL224Z5.5V13.5X9.5F	13.5X9.5	0.22	4.0	135 @ 30 minutes	40
NEZHL474Z5.5V21.5X9.5F	21.5X9.5	0.47	4.0	216 @ 30 minutes	20
NEZHL105Z5.5V21.5X9.5F	21.5X9.5	1.0	4.0	315 @ 30 minutes	20

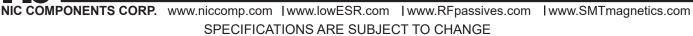
*Minimum voltage at 24 hours after charging for 1 hour at 5VDC.

PART NUMBER SYSTEM





Please review the notes on correct use, safety and precautions found at https://www.niccomp.com/resource/files/double/Double_Layer_Capacitor_Guide_0810-RevBrA7.pdf If in doubt or uncertainty, please review your specific application - process details with NIC's technical support personnel: tpmg@niccomp.com



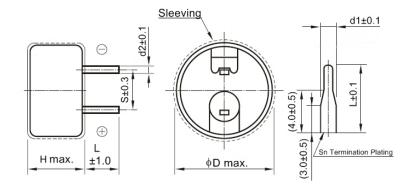
1



Memory Back-Up Capacitors

CASE DIMENSIONS (mm)

NIC P/N	DIMENSIONS (mm)					
	D	Н	S	L	d,	d ₂
NEZHL473Z5.5V13.5X9.5F	13.5	9.5	5.0	6.0	1.2	0.5
NEZHL104Z5.5V13.5X9.5F	13.5	9.5	5.0	6.0	1.2	0.5
NEZHL224Z5.5V13.5X9.5F	13.5	9.5	5.0	6.0	1.2	0.5
NEZHL474Z5.5V21.5X9.5F	21.5	9.5	5.0	6.0	1.2	0.5
NEZHL105Z5.5V21.5X9.5F	21.5	9.5	5.0	6.0	1.2	0.5



2 NIC COMPONENTS CORP. www.niccomp.com [www.lowESR.com]www.RFpassives.com [www.SMTmagnetics.com SPECIFICATIONS ARE SUBJECT TO CHANGE