

863 MHz – 870 MHz Dipole 2 dBi Antenna for RP SMA, IP67



ORDERING INFORMATION

Order Number	Description
001-0029	868 MHz Dipole Antenna for Reverse Polarity SMA Connector, IP67
080-0013	U.FL to Reverse Polarity SMA Cable, 105mm, O-Ring Seal
080-0014	U.FL to Reverse Polarity SMA Cable, 210mm, O-Ring Seal

Table 1 Orderable Part Numbers



SPECIFICATIONS

Specification	Value
Gain	+2 dBi
Impedance	50 ohms
Туре	Dipole
Polarization	Linear Vertical
VSWR	≤2.0 ∶ 1
Frequency	863 - 870 MHz
Weight	28.5g
Size	204 mm x 13 mm
Antenna Color	Black
Operating Temp	-40°C to +85°C

Table 2 Specifications



PHYSICAL DIMENSIONS (MM)

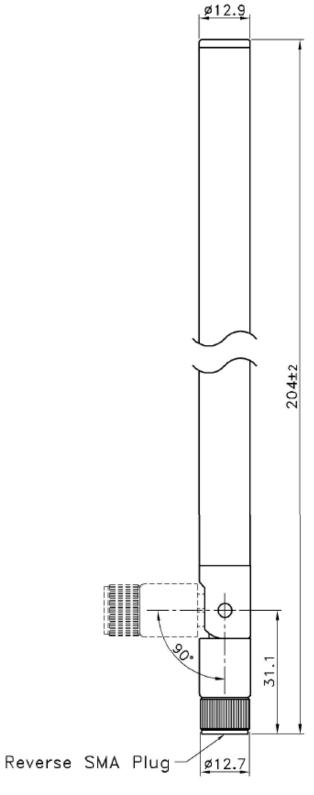


Figure 1 Physical Dimensions

The information in this document is subject to change without notice.



TEST SETUP

Antenna measurements such as VSWR were measured with an Agilent E5071C Vector Network Analyzer. Radiation patterns were measured with a CMT Planar 804/1 Vector Network Analyzer in a Howland Company 3100 Chamber equivalent. Phase Center is 9 inches above the Phi positioner.




Figure 2 Antenna Chamber

330-0148-R1.1 Copyright © 2017-2018 LSR Page 4 of 13



TYPICAL ANTENNA REFLECTION PERFORMANCE

Straight Position

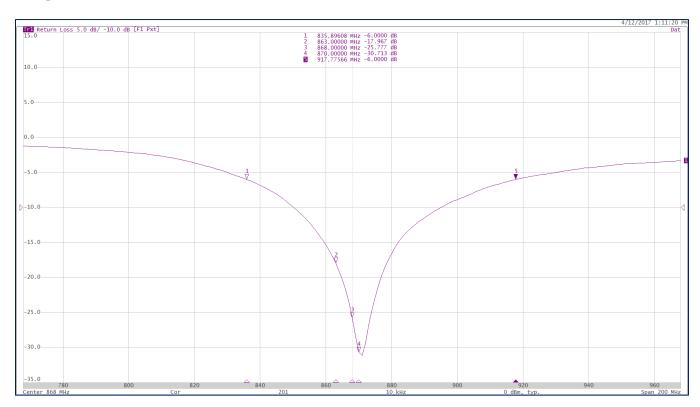


Figure 3 Typical Antenna Reflection Performance

330-0148-R1.1 Copyright © 2017-2018 LSR Page 5 of 13



Bent Position

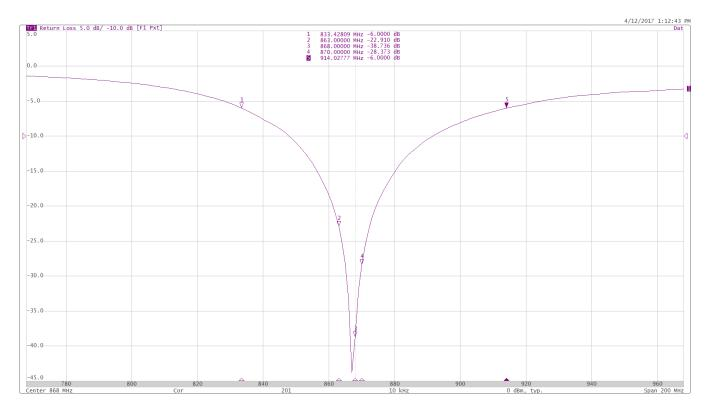


Figure 4 Typical Antenna Reflection Performance

330-0148-R1.1 Copyright © 2017-2018 LSR Page 6 of 13



TYPICAL ANTENNA RADIATION PERFORMANCE

Antenna Measurement Setup:




Figure 5 Straight Position Test Set-Up

The information in this document is subject to change without notice.

330-0148-R1.1 Copyright © 2017-2018 LSR Page 7 of 13



Straight Position

Azimuth Conical Cuts at 868 MHz:

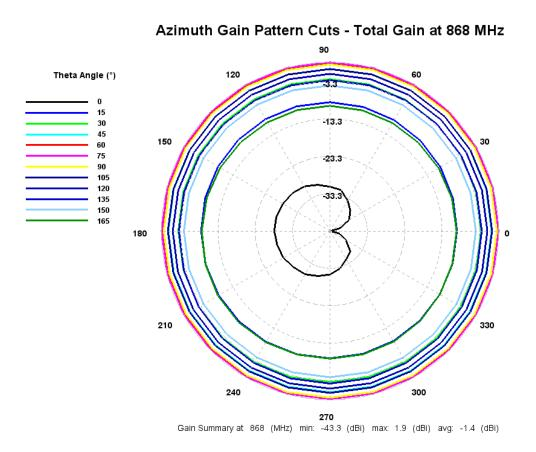
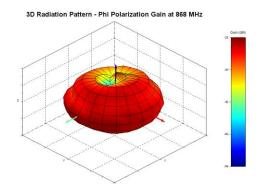


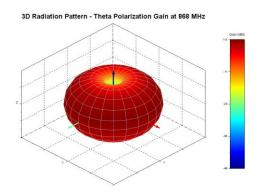
Figure 6 Total Gain Pattern

The information in this document is subject to change without notice.



3D Plots at 868 MHz:





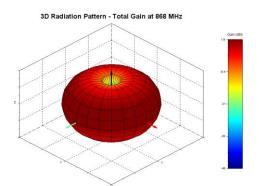


Figure 7 Phi, Theta, and Total Gain Plots

330-0148-R1.1 Copyright © 2017-2018 LSR Page 9 of 13



Antenna Measurement Setup:




Figure 8 Bent Position Test Set-Up

330-0148-R1.1 Copyright © 2017-2018 LSR Page 10 of 13



Bent Position

Azimuth Conical Cuts at 868 MHz:

Azimuth Gain Pattern Cuts - Total Gain at 868 MHz

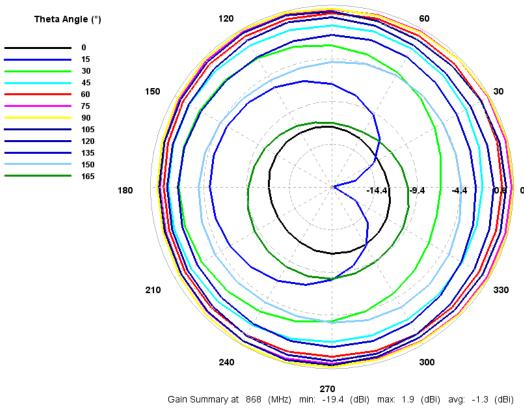


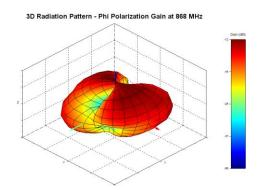
Figure 9 Total Gain Pattern

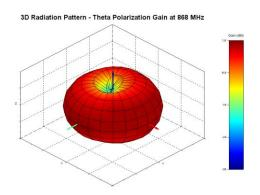
The information in this document is subject to change without notice.

330-0148-R1.1 Copyright © 2017-2018 LSR Page 11 of 13



3D Plots at 868 MHz:








Figure 10 Phi, Theta, and Total Gain Plots

330-0148-R1.1 Copyright © 2017-2018 LSR Page 12 of 13



868 MHz Dipole Antenna, IP67 Datasheet

CONTACTING LSR

Headquarters LSR

W66 N220 Commerce Court Cedarburg, WI 53012-2636

USA

Tel: 1(262) 375-4400 Fax: 1(262) 375-4248

Website <u>www.lsr.com</u>

Wiki www.lsr.com/products-wiki

Technical Support <u>www.lsr.com/products-forum</u>

Sales Contact <u>sales@lsr.com</u>

© Copyright 2018 Laird. All Rights Reserved. Patent pending. Any information furnished by Laird and its agents is believed to be accurate and reliable. All specifications are subject to change without notice. Responsibility for the use and application of Laird materials or products rests with the end user since Laird and its agents cannot be aware of all potential uses. Laird makes no warranties as to non-infringement nor as to the fitness, merchantability, or sustainability of any Laird materials or products for any specific or general uses. Laird, Laird Technologies, Inc., or any of its affiliates or agents shall not be liable for incidental or consequential damages of any kind. All Laird products are sold pursuant to the Laird Terms and Conditions of Sale in effect from time to time, a copy of which will be furnished upon request. When used as a tradename herein, Laird means Laird Limited due to the acquisition by Advent or one or more subsidiaries of Laird Limited. LairdTM, Laird TechnologiesTM, corresponding logos, and other marks are trademarks or registered trademarks of Laird. Other marks may be the property of third parties. Nothing herein provides a license under any Laird or any third party intellectual property right.