433 MHz ISM Antenna SMD (25x5mmx1.2) P/N 0433AT62A0020

Detail Specification: 3/14/2016 Page 1 of 9

General Specifications				
Part Number	0433AT62A0020	Operating Temperature	-40 to +85°C	
Frequency (MHz)	423 - 443	Recommended Storage	. F. 125 °C Humidity	
Peak Gain (XZ-total)	-4.0 dBi typ. (Mounting 1)	Conditions for unused	+5 ~ +35 °C, Humidity 45~75%RH, 18 mos. max	
Average Gain (XZ-total)	-4.0 dBi typ. (Mounting 1)	T&R product		
Return Loss	8.5 dB min. (Mounting 1)	Power Capacity	2W max. (CW)	
Impedance	50 Ω	Reel Quantity	500 pcs.	

This antenna can be tuned +/- 50MHz, to see 460MHz example, go to page 8. Gain will be comparable to 433MHz.

Part Number Explanation				
P/N Suffix	Packing Style	Bulk	Suffix = S	eg. 0433AT62A0020S
		T&R	Suffix = T	eg. 0433AT62A0020E
		100% Tin	Suffix = None	eg. 0433AT62A0020(E or S)

Me	Mechanical Dimensions				
	In		mm		
L	0.984	±	0.008	25.00 ±	0.20
W	0.197	±	0.008	5.00 ±	0.20
Т	0.047	±	0.004	1.20 ±	0.10
а	0.020	±	0.008	0.50 ±	0.20
a2	0.039	±	0.008	1.00 ±	0.20
$\begin{array}{c c} & a_1 \\ & \downarrow $					

Terminal Configuration		
No.	Function	
1	Feeding Point	
2	NC	
	1 _ 2	

Mounting Consideration - 1

Mount these devices with the red mark facing

Solder Resist

Land

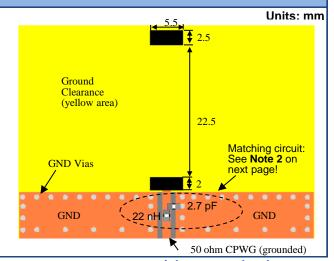
It is recommended that the designer leave available slots for a "pi" (or shunt-series-shunt) network. The antenna matching network values in this datasheet are only used when antenna is mounted on Johanson's evaluation board. The matching values on client's PCB will be different. Go to:

http://johansontechnology.com/tuning and see how to obtain the new values.

If you need further help and would like us to do the tuning and characterization, go to:

http://www.johansontechnology.com/ipc-antennaservices

(nominal lab fee may apply)





4001 Calle Tecate • Camarillo, CA 93012 • TEL 805.389.1166 FAX 805.389.1821 2016 Johanson Technology, Inc. All Rights Reserved

JOHANSON TECHNOLOGY

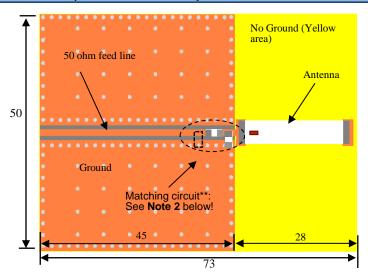
Ver 2.3

433 MHz ISM Antenna SMD (25x5mmx1.2)

P/N 0433AT62A0020

Detail Specification: 3/14/2016 Page 2 of 9

Mounting Consideration - 1 (Evalauation board p/n: 0433AT62A0020-EB1SMA)



units in mm

**Note 2: It is recommended that the designer leave available slots for a "pi" (or shunt-series-shunt) network. The antenna matching network values above are used when antenna is mounted on Johanson's evaluation board. The matching values on client's PCB will be different. Go to: www.johansontechnology.com/tuning and see how to obtain the new values. If you need further help, such as needing the layout file of the above, contact our RF Applications Eng. Team at: www.johansontechnology.com/ask-a-question

Orderable EVB Johanson p/n: 0433AT62A0020-EB1SMA, go to: http://www.johansontechnology.com/request-a-sample to request it

Want the layout file of the above? Send us a message at: http://www.johansontechnology.com/ask-a-question

We offer 2 free layout reviews as well as antenna tuning and characterization services (lab fee may apply). Go to: http://www.johansontechnology.com/ipc-antenna-services

Johanson Technology, Inc. reserves the right to make design changes without notice. Please confirm the specifications and delivery conditions when placing your order. All sales are subject to Johanson Technology, Inc. terms and conditions.



www.johansontechnology.com

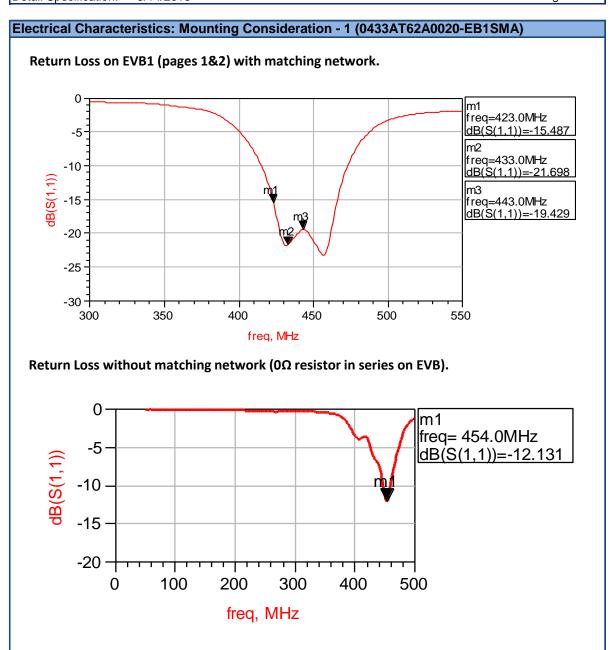
4001 Calle Tecate • Camarillo, CA 93012 • TEL 805.389.1166 FAX 805.389.1821

Ver 2.3

433 MHz ISM Antenna SMD (25x5mmx1.2)Detail Specification: 3/14/2016

P/N 0433AT62A0020

Page 3 of 9



Johanson Technology, Inc. reserves the right to make design changes without notice. Please confirm the specifications and delivery conditions when placing your order. All sales are subject to Johanson Technology, Inc. terms and conditions.



www.johansontechnology.com

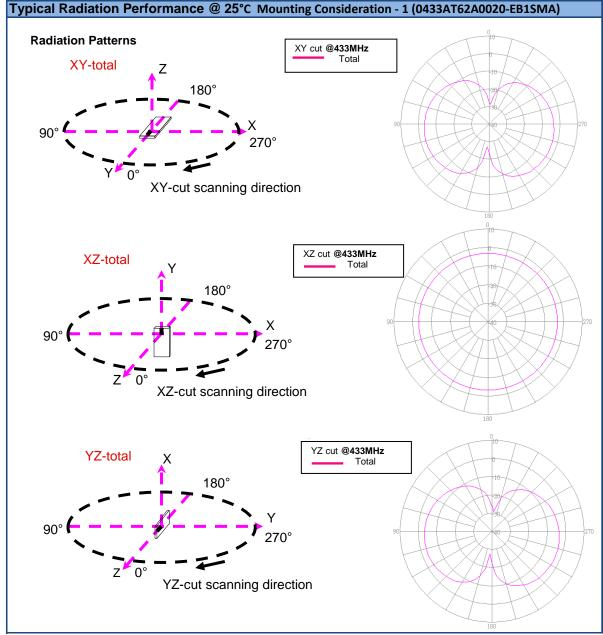
4001 Calle Tecate • Camarillo, CA 93012 • TEL 805.389.1166 FAX 805.389.1821

Ver 2.3

433 MHz ISM Antenna SMD (25x5mmx1.2)

P/N 0433AT62A0020

Detail Specification: 3/14/2016 Page 4 of 9



Johanson Technology, Inc. reserves the right to make design changes without notice. Please confirm the specifications and delivery conditions when placing your order. All sales are subject to Johanson Technology, Inc. terms and conditions.



www.johansontechnology.com

4001 Calle Tecate • Camarillo, CA 93012 • TEL 805.389.1166 FAX 805.389.1821

Ver 2.3

433 MHz ISM Antenna SMD (25x5mmx1.2)

P/N 0433AT62A0020

Detail Specification: 3/14/2016 Page 5 of 9

General Specifications		
Part Number	0433AT62A0020	
Frequency (MHz)	423 - 443	
Peak Gain (XZ-total)	-6.8 dBi typ. (Mounting 2)	
Average Gain (XZ-total)	-7.2 dBi typ. (Mounting 2)	
Return Loss	5 dB min. (Mounting 2)	
Impedance	50 Ω	

Terminal Configuration			
No.	Function		
1	Feeding Point		
2	NC		
	12		

Mounting Consideration - 2 Units: mm Mount these devices with the red mark facing Solder Resist Land It is recommended that the designer leave available slots for a "pi" (or shunt-series-shunt) network. The antenna matching network values in this datasheet are only used when antenna is mounted on Johanson's evaluation board. The matching values on client's PCB will be different. Go to: http://johansontechnology.com/tuning and see how to obtain the new values. If you need further help and would like us to do the tuning and characterization, go to: http://www.johansontechnology.com/ipc-antennaservices (nominal lab fee may apply)

JOHANSON TECHNOLOGY

www.johansontechnology.com

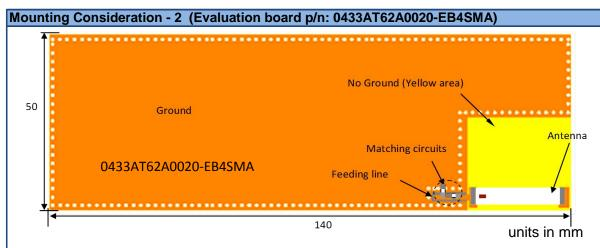
4001 Calle Tecate • Camarillo, CA 93012 • TEL 805.389.1166 FAX 805.389.1821

Ver 2.3

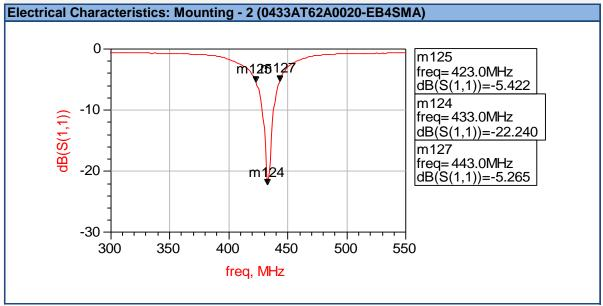
433 MHz ISM Antenna SMD (25x5mmx1.2)

P/N 0433AT62A0020

Detail Specification: 3/14/2016 Page 6 of 9



Orderable EVB Johanson p/n: 0433AT62A0020-EB4SMA, go to: http://www.johansontechnology.com/request-a-sample to request it. Want the layout file of the above? Send us a message at: http://www.johansontechnology.com/ask-a-question. We offer 2 free layout reviews as well as antenna tuning and characterization services (lab fee may apply). Go to: http://www.johansontechnology.com/ipc-antenna-services



Johanson Technology, Inc. reserves the right to make design changes without notice. Please confirm the specifications and delivery conditions when placing your order. All sales are subject to Johanson Technology, Inc. terms and conditions.



www.johansontechnology.com

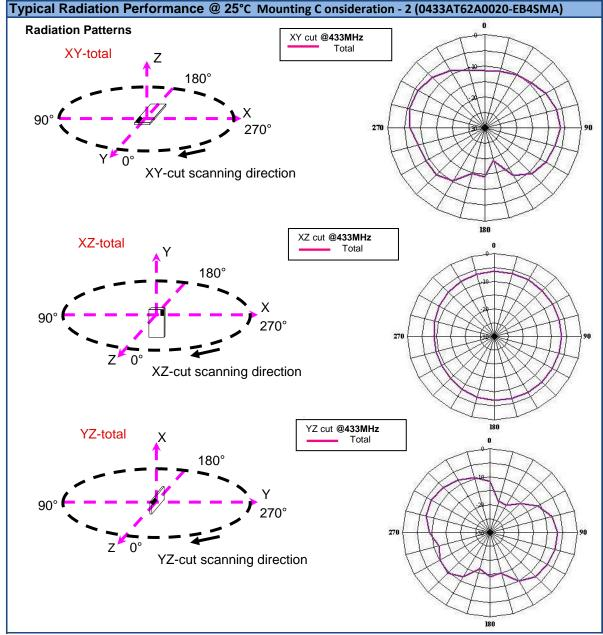
4001 Calle Tecate • Camarillo, CA 93012 • TEL 805.389.1166 FAX 805.389.1821

Ver 2.3

433 MHz ISM Antenna SMD (25x5mmx1.2)

P/N 0433AT62A0020

Detail Specification: 3/14/2016 Page 7 of 9



Johanson Technology, Inc. reserves the right to make design changes without notice. Please confirm the specifications and delivery conditions when placing your order. All sales are subject to Johanson Technology, Inc. terms and conditions.



www.johansontechnology.com

4001 Calle Tecate • Camarillo, CA 93012 • TEL 805.389.1166 FAX 805.389.1821

Ver 2.3

433 MHz ISM Antenna SMD (25x5mmx1.2)

P/N 0433AT62A0020

Detail Specification: 3/14/2016

Page 8 of 9

Tuning 0433AT62A0020 to 460MHz No Ground (Yellow 50 ohm feed line Ground Antenna Clearance (yellow area) circuit to 50 change Fo to 460MHz GND Vias Ground Matching circuit changes 50 ohm CPWG Orderable EVB Johanson p/n: 0433AT62A0460-EB1SMA FT1 S33 Log Mag 10.00dB/ Ref 0.000dB [F1] 40.00 30.00 20.00 10.00 0.000 -10.00 -20.00 -30.00 -40.00 -50.00

Johanson Technology, Inc. reserves the right to make design changes without notice. Please confirm the specifications and delivery conditions when placing your order. All sales are subject to Johanson Technology, Inc. terms and conditions.



www.johansontechnology.com

4001 Calle Tecate • Camarillo, CA 93012 • TEL 805.389.1166 FAX 805.389.1821

Ver 2.3

433 MHz ISM Antenna SMD (25x5mmx1.2)

P/N 0433AT62A0020

Detail Specification: 3/14/2016

Page 9 of 9

More SMD Chip Antennas at:

http://www.johansontechnology.com/antennas

Packaging information

http://www.johansontechnology.com/tape-reel-packaging

Soldering Information

http://www.johansontechnology.com/ipcsoldering-profile

Antenna layout and tuning techniques (How to obtain the new antenna matching values)

http://www.johansontechnology.com/tuning

Antenna layout review, tuning, and characterization services

http://www.johansontechnology.com/ipc-antenna-services

RoHS Compliance

http://www.johansontechnology.com/rohs-compliance

MSL Info

http://www.johansontechnology.com/msl-rating

P/N Explanation and Breakdown

http://www.johansontechnology.com/ipc-pn-explained

Johanson Technology, Inc. reserves the right to make design changes without notice. Please confirm the specifications and delivery conditions when placing your order. All sales are subject to Johanson Technology, Inc. terms and conditions.



www.johansontechnology.com

4001 Calle Tecate • Camarillo, CA 93012 • TEL 805.389.1166 FAX 805.389.1821

Ver 2.3