4-Pin Super Flux RGB LED Lamp Orca R Series (Flat Face)

BIVAR

R50RGB-F-0160

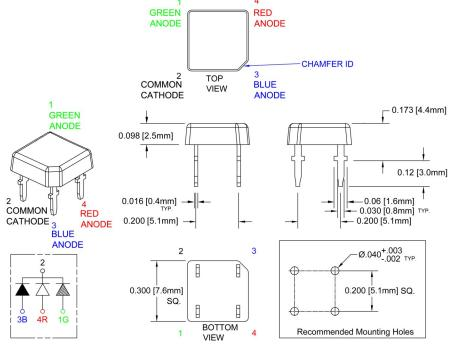
- **RoHS Compliant**
- Low Profile Dome Lens
- Automatic Insertion Compatible Tubular Packaging
- **Automatic Placement Compatible**
- **High Intensity Output**
- **High Power Efficiency**



Bivar R50RGB-F-0160 comes with low profile package design incorporating higher forward current to maximize intensity while minimizing the number of LEDs required to achieve uniform and enhanced light distribution. Low power consumption with quick response time means savings in electricity.

Bivar **R50RGB-F-0160** can be coupled with reflectors or lenses for optimal light distribution needs. Typical applications are automotive exterior lighting, decorative interior or exterior lighting, specialty stage lighting, and electronic signage.

Part Number	Material	Emitted Color	Intensity Typ. mcd	Lens Color	Viewing Angle	
R50RGB-F-0160	AlGaInP/GaAs	Red	800			
	GaN/SiC	Blue	250	Water Clear	160°	
	GaN/SiC	Green	1000			



Outline Drawings Notes:

- A. All dimensions are in inches [millimeters].
 Standard tolerance: ±0.010" unless otherwise noted.
 Tolerance of overall epoxy outline: ±0.020" unless otherwise noted.
 Epoxy meniscus may extend to 0.060" max.







4-Pin Super Flux RGB LED Lamp R50RGB-F-0160



Absolute Maximum Ratings

 $T_A = 25$ °C unless otherwise noted

Power Dissipation	R - 150 mW B/G - 220 mW
Forward Current (DC)	80 mA
Peak Forward Current ¹	R - 160 mA B/G - 150 mA
Electrostatic Discharge (Class1)	1000 V
Reverse Voltage	5 V
Operating Temperature Range	-25 ~ +80°C
Storage Temperature Range	-30 ~ +80°C
Lead Soldering Temperature (3 mm from the base of the epoxy bulb) ²	260°C

Notes: 1. 10% Duty Cycle, Pulse Width ≤ 0.1 msec.

Electrical Characteristics

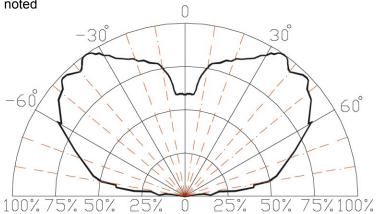
 $T_A = 25$ °C & $I_F = 50$ mA unless otherwise noted

Emitting Color	_	orwar Itage (Recommend Forward Current (mA)	Reverse Current (μA) V _R =5V		inant gth (nm) ²	Lumi Intensity		Viewing Angle 2 Θ ½ (deg)
,	MIN	TYP	MAX	TYP	MAX	MIN	MAX	MIN	TYP	TYP
Red	1.8	2.4	2.6	50	10	617	630	500	800	160
Blue	3.0	3.4	3.8	50	10	460	470	150	250	160
Green	3.0	3.4	3.8	50	10	515	525	800	1000	160

Notes: 1. Tolerance of Forward Voltage: ±0.05V. 2. Tolerance of Dominant Wavelength: ±0.1nm. 3. Tolerance of Luminous Intensity: ±15%.

Directivity Radiation

 $T_A = 25^{\circ}C$ unless otherwise noted



Relative Luminous Intensity vs. Radiation Angle

^{2.} Solder time less than 5 seconds at temperature extreme.

4-Pin Super Flux RGB LED Lamp R50RGB-F-0160



Typical Electrical / Optical Characteristics Curves

 $T_A = 25$ °C unless otherwise noted

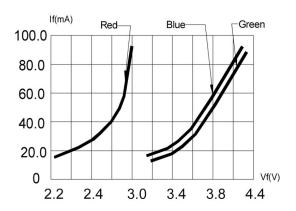


Fig.1 Forward Current vs.Forward Voltage

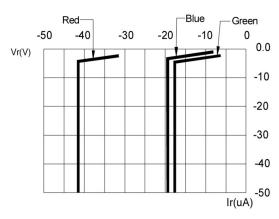


Fig.3 Reverse Current vs.Reverse Voltage

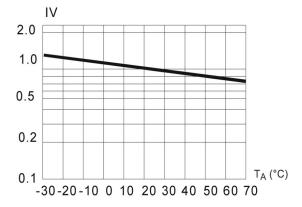


Fig.5 Relative Luminous Intensity vs. Ambient Temperature

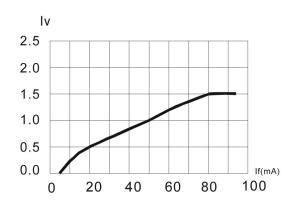


Fig.2 Relative Luminous Intensity vs. Forward Current

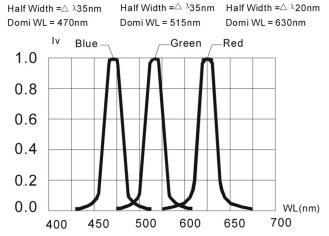


Fig.4 Relative Luminous Intensity vs. Wavelength

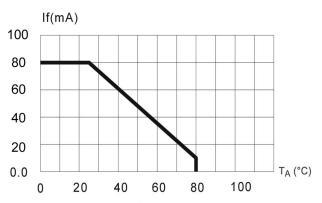
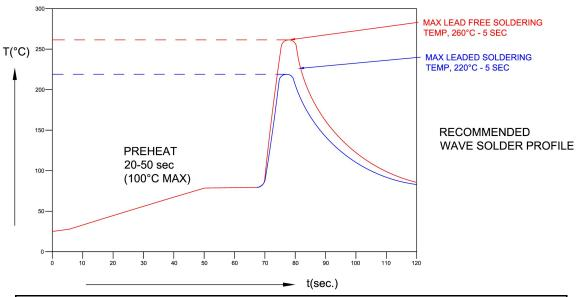


Fig.6 Maximun Forward Current vs. Ambient Temperature

4-Pin Super Flux RGB LED Lamp R50RGB-F-0160



Recommended Soldering Conditions



Recommended Lead Free Wave Soldering Profile				
Preheat Temperature: 100°C Max.	Peak Temperature: 260°C Max.			
Preheat Time: 20 ~ 50 Seconds	Solder Time Above 217°C: 5 Seconds Max.			
Note: Turn off top heater at preheat to prevent the lamp body directly exposed to the heat source.				

Packaging and Labeling Plan

Bivar Orca R series Super Flux LEDs are packaged in tubes, each of which contains 60 LEDs; and each tube contains a rubber stopper at each end.

