

Hall effect thumbwheels



The TW series thumbwheel is a self centering single-axis device developed for thumb-actuated applications requiring proportional output. Utilizing non-contacting Hall effect technology for long life performance, the TW series thumbwheel delivers up to 5 million thumb actuations. Configuration options include choice of linear voltage outputs as well as wheel colors. The TW series thumbwheel is available as a stand-alone device or may be incorporated into one of our custom joysticks.



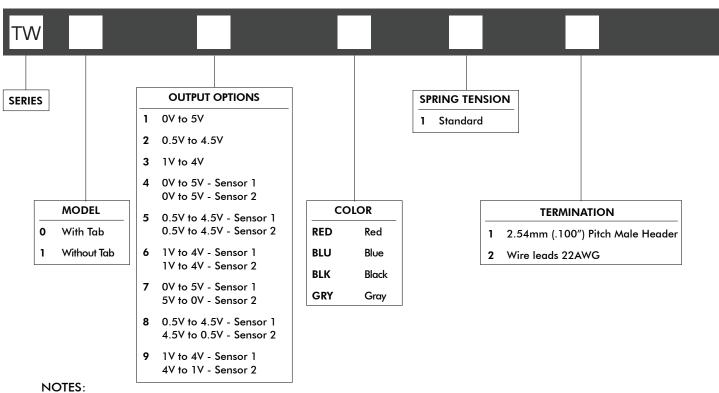
KEY FEATURES

- ☐ 5 million cycles
- ☐ Hall effect technology
- Proportional control
- □ Self-centering single-axis design
- ☐ Choice of wheel colors: red, gray, black, or blue
- ☐ Redundant outputs available



Hall effect thumbwheels

OPTION SELECTION







Mounting accessories: steel spring retainer, insertion tool, and sealing gasket.

SPECIFICATIONS

MECHANICAL (FOR X, Y AXES)				
Break Out Force	_	0.7N (0.15lbf)		
Mechanical Angle of Movement	_	80° (±40° from center)		
Expected Life	_	5 million cycles		
Lever Action (Centering)	_	Spring centering		

ENVIRONMENTAL				
Operating Temperature	_	-40°C to +85°C (-40°F to +185°F)		
Storage Temperature	_	-40°C to +85°C (-40°F to +185°F)		
Sealing	_	IP67*		
EMC Immunity Level		EN61000-4-3 (extended)		
EMC Emissions Level	_	EN61000-6-3:2001		
ESD		EN61000-4-2 (extended)		

ELECTRICAL				
Sensor	_	Hall effect		
Resolution	_	1.22mV		
Supply Voltage Range	_	$5V \pm 0.01V$		
Reverse Polarity Max	_	-10V		
Overvoltage Max	_	20V		
Output Impedance	_	2Ω		
Return to Center Voltage (No Load)	_	±200mV		
Error Signal	_	1.0%		

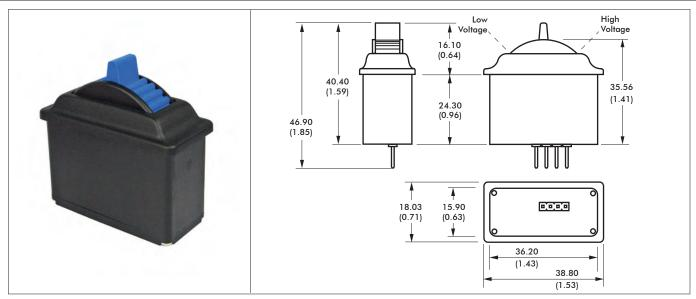
NOTES: * Electronics sealed to IP67.

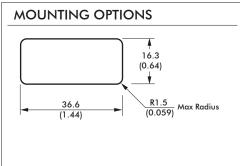
Exact specifications are subject to configuration.

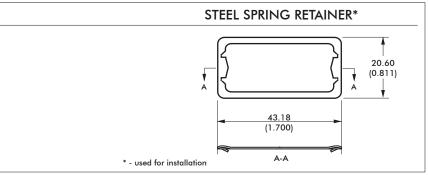
All values are nominal.

Hall effect thumbwheels

DIMENSIONAL DRAWINGS AND MOUNTING DETAILS



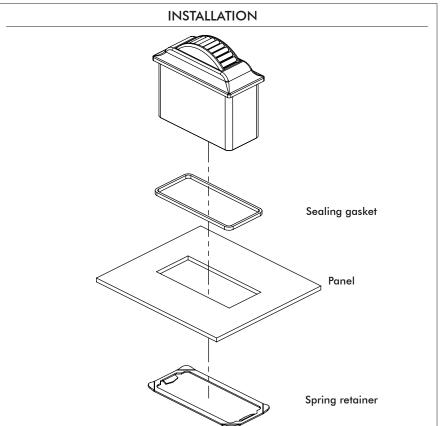




NOTES:

1. Dimensions are in mm/(inch)



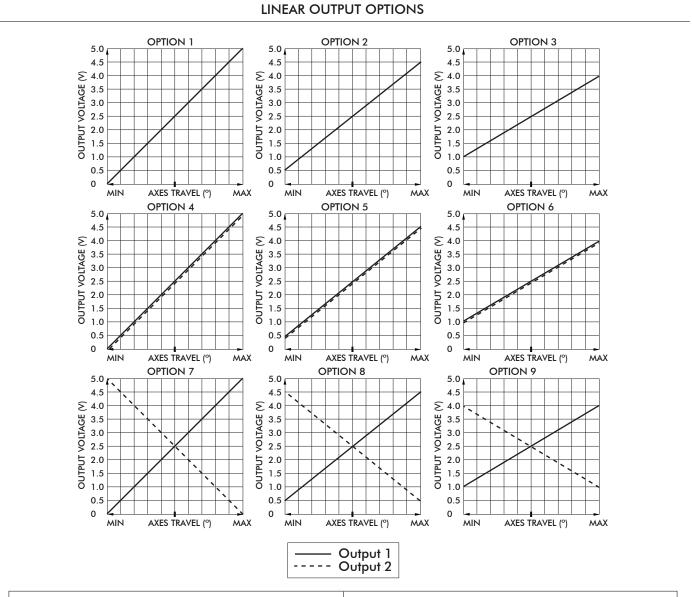


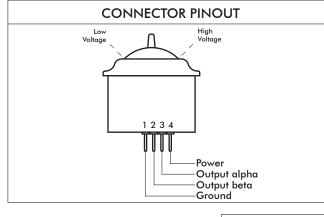
Notes: The company reserves the right to change specifications without notice.

Images shown are for illustration purposes only. Dimensions are in mm/(inch).

Hall effect thumbwheels

CONFIGURATION OPTIONS





CONNECTOR TERMINATION OPTION

- The TW Series Thumbwheel may be specified with a TE Connectivity 0.100" (2.54mm) pitch header.
- Both single and dual output configurations feature 4 position TE 3-647166-4 header connector.

DEFAULT WIRE COLOR CODE				
COLOR	FUNCTION AWG			
RED BLACK BLUE BLUE/WHITE	+5V Ground Output alpha Output beta	22		

Notes: The company reserves the right to change specifications without notice.

Images shown are for illustration purposes only. Dimensions are in mm/(inch).